RESIDENTIAL POOLS COVERS AND ROLLERS 2024 CATALOGUE





AUTOMATIC SUBMERGED POOL COVERS	p.3
AUTOMATIC ABOVE-GROUND COVERS	p.29
COMPONENT DETAILS COVER	p.45
ISOTHERMAL COVERS & ROLLERS	p. 66
WINTER COVER	p.76
BAR COVERS	p.90





AUTOMATIC SUBMERGED POOL COVERS

Cover Connect	4
Universal casing	5
OUT-OF-WATER ROUSSILLON sun shelf	
Selection guide	б
• Dry well motor	10
• Motor in the shaft	25
SUBMERGED ROUSSILLON sun shelf	
Selection guide	7
• Dry well motor	10
Motor in the shaft	16

• Motor in the shaft - Mounting 20 for mechanics & sun shelf (MP)





COVER CONNECT

WIRELESS CONTROL FOR AUTOMATIC POOL COVER

- Safety standard NF P90-308
- Application with Bluetooth wireless control
- Easy to install and use
- Compatible with all SUBMERGED & ABOVE-GROUND automatic covers*





:3



COVER

UNIVERSAL CASING FOR SUBMERGED RETRACTION SYSTEMS





Compatible with submerged motors

- Genker 120 Nm & 250 Nm
- Tubular Unicum and dry well (120 Nm 250 Nm 500 Nm 850 Nm)
- Water flow Sirem



- + A single casing for all types of submerged covers
- + Easier installation & maintenance

The Universal Casing has the benefit of a built-in radio receiver: no need to install an external receiver! It saves time and is more effective.







For submerged retraction systems, the wall-mounted remote control is required for the Cover Connect Application to work. Once installed at the edge of the pool, it enables remote control of the pool cover from a smartphone, while respecting the distance limits required by standard NF P90-308.





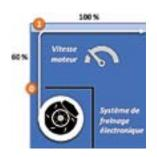
Chlorinator master/slave connection

Automatic Cover Connect connection

Lower chlorine production when the pool is covered.









Master/slave connection to filtration pump

The filtration pump is momentarily stopped during cover manoeuvres. This feature is helpful for infinity pools to prevent the cover deviating.

Works using radio frequency between the wall-mounted control unit (sold separately) & the universal casing.

Water level sensor input (AUX)

The universal casing, paired with an automatic water level sensor, blocks any manoeuvres of the cover if the water level is too low or too high. It is also possible to add an emergency stop button.

Programmable progressive start

- The cover comes out at a slower speed until it reaches the surface to avoid any jamming.
- Position 1 can be set based on the depth of the retraction system.
- Motor speed reduced to 60%.

Cover braking during deployment

- Unlike older casings that were subject to buoyant upthrust, which causes the cover to accelerate, the universal power casing has a built-in braking system to limit slat exit speed.
- This braking system is required to control the speed of cover deployment (progressive start).
- This feature is especially useful for submerged sun shelves with sharp pool edges, as this avoids having the cover reach the surface too quickly.

Compatible with Fluidra Connect

- Possible to remotely check whether the cover is open or closed
- Added benefit for professionals: remote monitoring of installed covers
- Preventative maintenance.
- Master/slave connection between pool equipment and the cover: Chlorinator, Robotic cleaner, Heat pump, Filtration, etc.

Universal casing		Code
Power 250 VA	FI10F	070620
Power 400 VA	FI10F	070619



OUT-OF-WATER ROUSSILLON SLATTED FLOORING

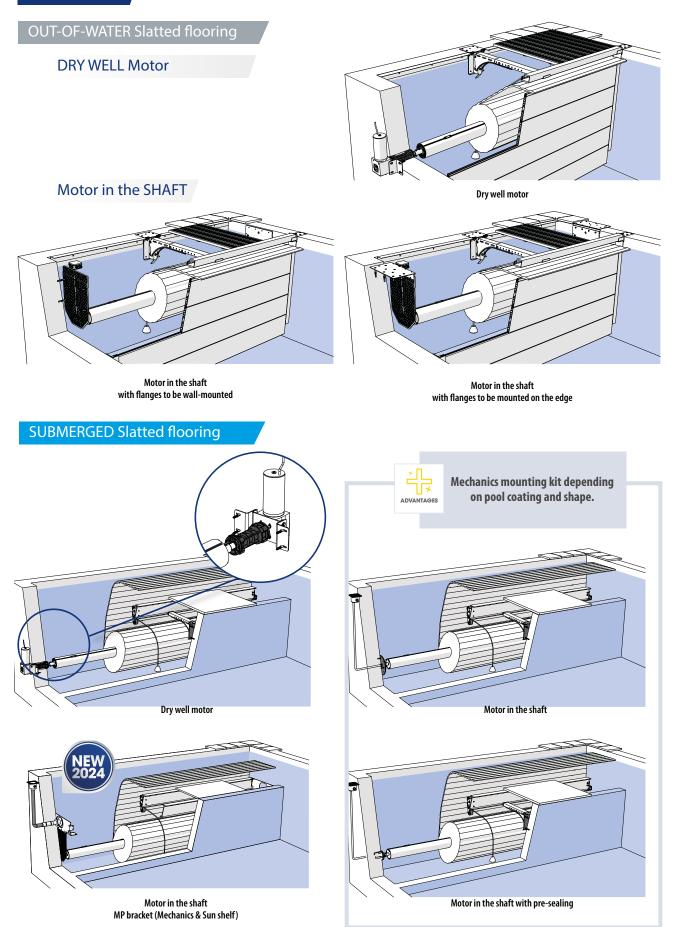


	DRY WELL MOTOR	MOTOR IN THE SHAFT		
	OUT-OF-WATER ROUSSIL	LON SLATTED FLOORING		
Brand				
Dimensions* Maximum inside pool dimensions	11 x 17 m	8 x 12 m		
Disengageable motor	✓	-		
Management of end position	✓	✓		
Chlorinator master/slave connection	<	<		
Parts to be sealed	Wall fitting	-		
Fence kit	3 COLOURS: 3 BRACKETS that can be ac 2 MOUNTING METH			
Beam	Lacquered 3 COLOURS: 2 HEIGHTS: - 70 mm, adjustable casin - 110 mm, adjustable casing to b	g to be mounted on an edge or a wall		
Slatted flooring	Aluminium thickness 28 mm: 3 COLOURS: Exotic wood thickness 25 mm			
Safety system	3 solutions: - Loop system with fabric strap - ABS system - Stainless steel system			
Application compatibility	Optional, with wall-mo	bunted remote control		
Warranty	5 YEAR WARRANTY	YEAR WARRANTY		
[•] Refer to the mechanics tables	The cover opens and close controlled by a smartphone via the COVER			
For pools with a water-level width: • Between 0 and 1.99 m: the cover does not comply with the NF P90-308 standard, regardless of the safety system in place. • Between 2 and 2.30 m: the cover complies with the NF P90-308 standard, only with the ABS or fabric safety systems, mounted on the walls or edges. • ≥ 2.30 m: the cover complies with the NF P90-308 standard, regardless of the safety system in place (ABS, fabric or stainless steel), mounted on the walls or edges.				

SUBMERGED ROUSSILLON SLATTED FLOORING

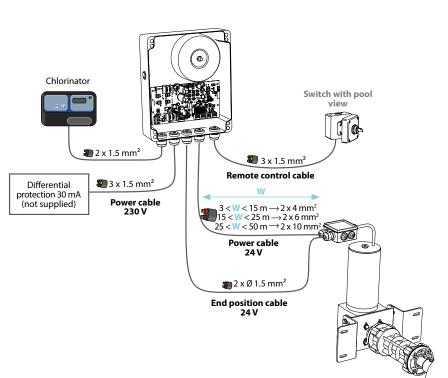


	DRY WELL MOTOR	MOTOR IN THE SHAFT	MOTOR IN THE SHAFT MP MOUNTING (MECHANICS AND SUN SHELF)			
	SUBMER	GED ROUSSILLON SLATTED FLOORING	G			
Brand						
Maximum [*] interior pool dimensions	11 x 17 m	8 x 12 m	8 x 10 m			
Disengageable motor	✓	-	-			
Management of end position	✓	✓	✓			
Chlorinator master/slave connection	✓	✓	✓			
Parts to be sealed	Wall fitting and bearing bracket	Cable guide and bearing bracket upon request (selection based on coating)	Optional			
Submerged PVC casing	4 COLOURS : Wood/White/Mid-Gre DIMENSIONS : 950 x 950 m IN CONSTRUCTION or UND	nm and 950 x 1,200 mm				
		Glass-fibre reinforced polyeste	r.			
Beam	Height: 20 Wall mounting with a 31		Wall mounting with mechanics & sun shelf (MP) bracket			
Slatted flooring	PVC : 4 colours: Wood/White S	ole reinforced PVC				
Safety system	3 solutions: - Loop system with fabric strap - ABS system - Stainless steel system					
Application compatibility	Opti	onal, with wall-mounted remote control				
Warranty	5 YEAR WARRANTY	YEAR WARRANTY	YEAR WARRANTY			
Refer to the mechanics tables	The cover opens and closes, controlled by a smartphone via the application COVER					
For pools with a water-level width: • Between 0 and 1.99 m: the cover does not comply with the NF P90-308 standard, regardless of the safety system in place. • Between 2 and 2.30 m: the cover complies with the NF P90-308 standard, only with the ABS or fabric safety systems, mounted on the walls or edges. • ≥ 2.30 m: the cover complies with the NF P90-308 standard, regardless of the safety system in place (ABS, fabric or stainless steel), mounted on the walls or edges.						

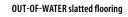


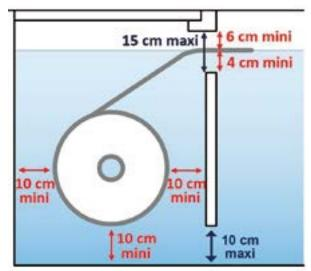
Wire dimensions + coil diameters

Retracted diameters shaft + slats					
Pool length	ALUMINIUM SHAFT	STAINLESS STEEL SHAFT Ø 300 mm			
1 m	250	340			
2 m	300	380			
3 m	340	410			
4 m	370	440			
5 m	400	460			
6 m	430	490			
7 m	460	510			
8 m	480	540			
9 m	510	560			
10 m	530	580			
11 m	550	600			
12 m	580	620			
13 m	600	640			
14 m	620	660			
15 m	640	680			
16 m	650	690			
17 m	670	710			
18 m	690	730			
19 m	710	740			
20 m	720	760			
21 m	740	780			
22 m	760	790			
23 m	770	810			
24 m	790	820			
25 m	800	830			

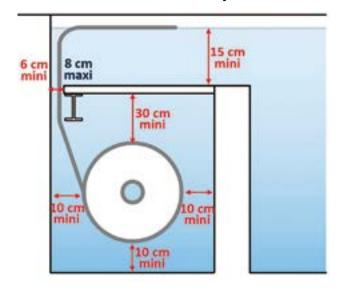


Measurements to respect





SUBMERGED slatted flooring



The submerged mechanics comply with the NF P90-308 standard if, and only if, the maximum dimensions provided in blue font are followed. In order to position the cover correctly, the measurements in red font must be followed.



STEP

1

Wall fitting + bearing bracket

Dry well mounting kit		Wall fit- ting	Type of bracket	Code
В	earing side TO BE SEALED			
	Wall fitting kit 210 mm + bearing bracket for pre-seal	Wall 210	To be sealed	070017
State State	Wall fitting kit 310 mm + bearing bracket for pre-seal	Wall 310	10 De Sedieu	070018
Bea	ring side TO BE SCREWED IN			
	Wall fitting kit 210 mm + bearing bracket for tiles	Wall 210	— Tiles	060022
10 8 V	Wall fitting kit 310 mm + bearing bracket for tiles	Wall 310	Tiles	0600231
	Wall fitting kit 210 mm + bearing bracket for liner	Wall 210	Liner	0600241
State State	Wall fitting kit 310 mm + bearing bracket for liner	Wall 310	Linei	060025
	Wall fitting kit 210 mm + bearing bracket for reinforced PVC	Wall 210	Doinforced DV/C	0600261
State State	Wall fitting kit 310 mm + bearing bracket for reinforced PVC Fam. FI10F	Wall 310	- Reinforced PVC	0600271

Bearing side installation kit to be directly screwed into the wall, as an alternative to concrete sealing. Bearing mounting kits suited to each type of coating for easier installation and water-tightness. No concrete sealing necessary: the plate is directly screwed into the wall using the high-performance nylon dowels provided. The mechanics are provided with a connection box + insulating gel + quick connection terminals.

Hardened plate to be screwed in, provided ONLY for 300-MM STAINLESS STEEL SHAFT mechanics (see mechanics table)



Wall fitting kit 210 mm + strengthened bearing bracket	Wall 210	Strengthened	0600281
Wall fitting kit 310 mm + strengthened bearing bracket	Wall 310	bearing	0600291

Fam. FI10F

ring bracket	Train 2 10	Strengthened	
nm ring bracket	Wall 310	bearing	0600291





Dry well **OUT-OF-WATER slatted** flooring For the OUT-OF-WATER slatted flooring version, the

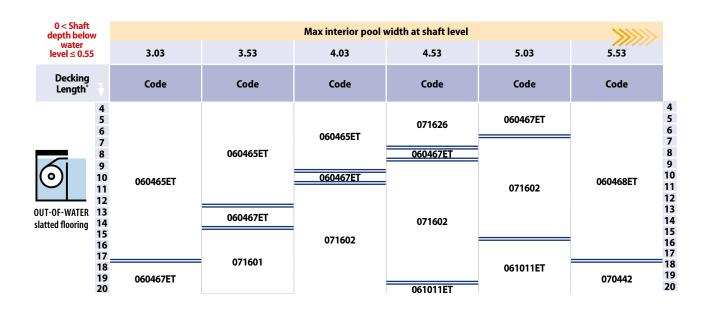
depth of the mechanics must be 55 cm from the edge



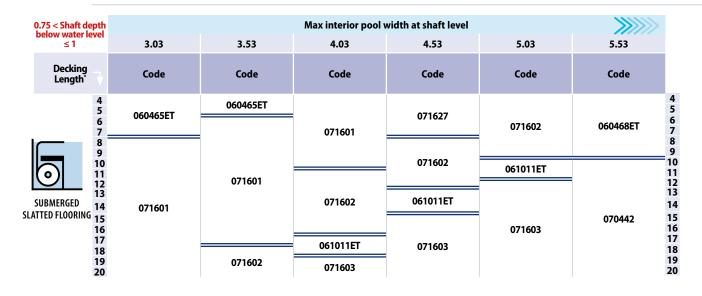
Dry well SUBMERGED slatted flooring

For the SUBMERGED slatted flooring version, the depth of the mechanics must be calculated based on the desired depth of the slatted flooring and water height at the edge.

ASTRALPOOL A X OUT-OF-WATER & SUBMERGED SLATTED FLOORING



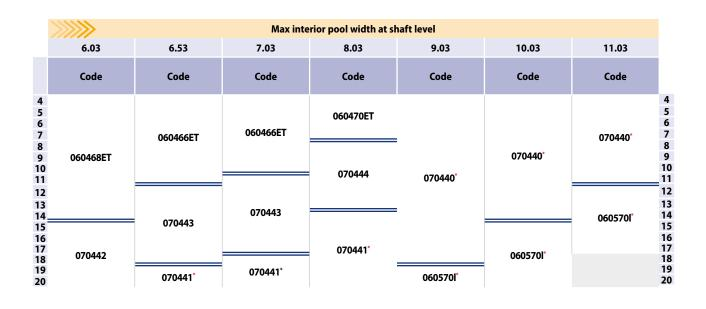
	0.55 < Shaft depth below			Max interior pool v	vidth at shaft level			
	water level ≤ 0.75	3.03	3.53	4.03	4.53	5.03	5.53	
	Decking Length	Code	Code	Code	Code	Code	Code	
	4 5			060465ET	071626			4 5
9 SUBMERGED 11		060465ET		071627	071602		6 7	
	060465ET		071601	071/00		060468ET	8 9 10 11	
SLA	TTED FLOORING 12 13				071602			12 13 14
	14 15 16		071601	071602		061011ET		15 16
	17 18 19 20	071601			061011ET	071603	0/0112	17 18 19 20

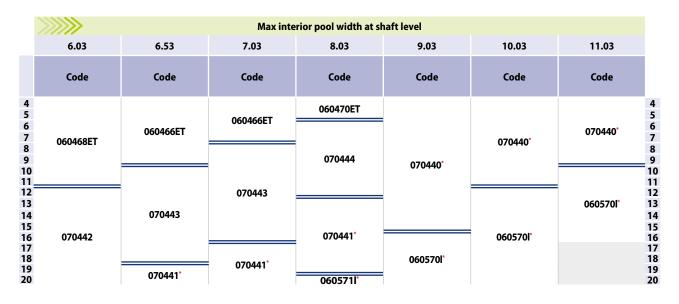


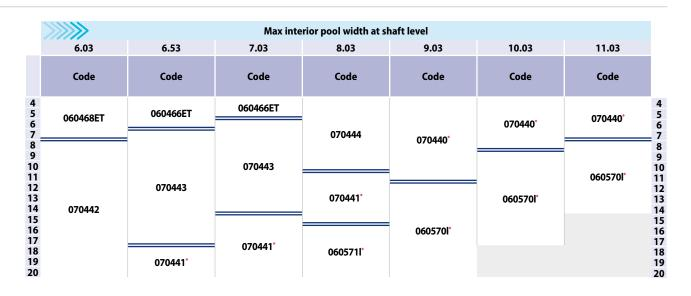
* Decking length = interior length of pool, pit included + depth of shaft below water level



DRY WELL MOTOR OUT-OF-WATER & SUBMERGED SLATTED FLOORING

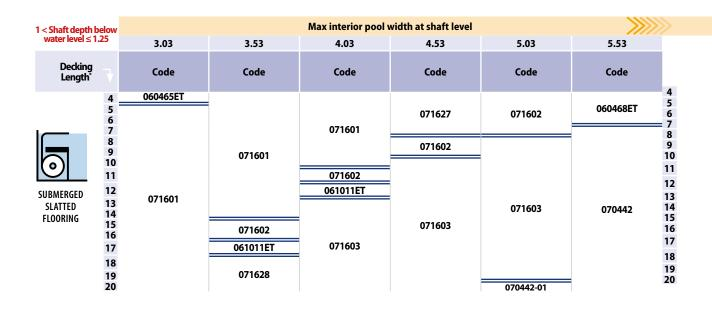


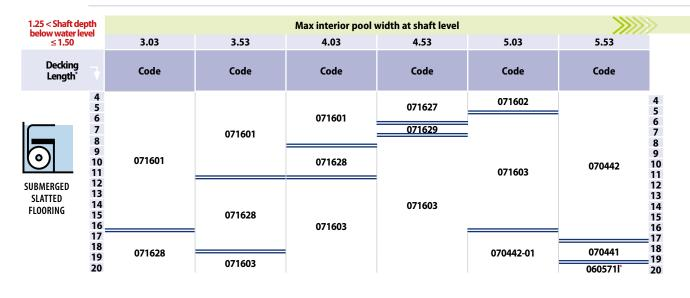






DRY WELL MOTOR \times SUBMERGED SLATTED FLOORING



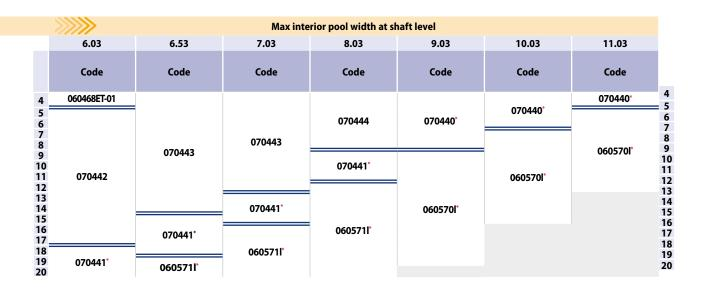


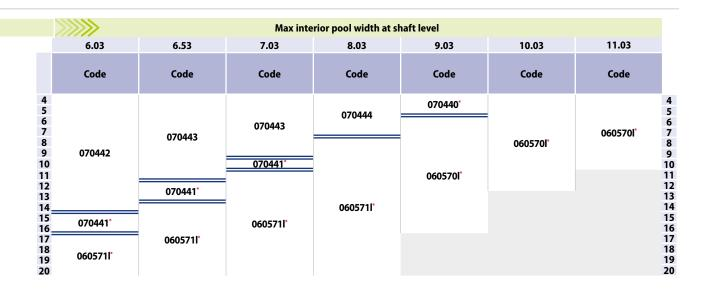
1.50 < Shaft depth			Max interior pool v	width at shaft level			>
below water level ≤ 2	3.03	3.53	4.03	4.53	5.03	5.53	
Decking Length*	Code	Code	Code	Code	Code	Code	
4		071601	071601				4
5 6 7 8	071601	071001		071629	071603 0704		6
			071628 071603			071603	070442
9							
11				071603		1	11
		071628			070442-01		12 13
SUBMERGED 14	071628	171628			14 15		
SLATTED 16 FLOORING 17			071603	070442-01	0605 0605711°		16 17
17 18 19 20					0003711		18
		071603		060571l*			19 20

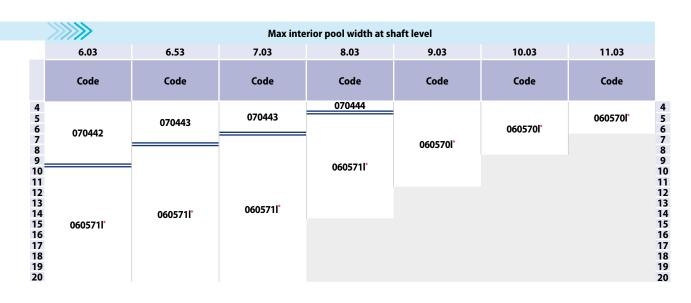
* Shaft Ø 300 * Decking length = interior length of pool, pit included + depth of shaft below water level



DRY WELL MOTOR SUBMERGED SLATTED FLOORING







* Shaft Ø 300



MOTOR IN THE SHAFT Х SUBMERGED SLATTED FLOORING

ROUSSILLON

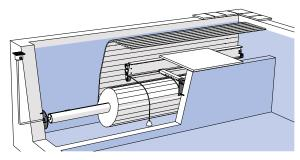
● WITH End position





SLATS

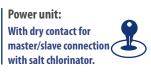




+ The submerged sun shelf creates a relaxation area so you can enjoy the full surface of the pool. + The shutter perfectly fits into its surroundings and is hidden in the pool. ADVANTAGES

Pool

0 (int. dimensions): up to 8 x 12 m



Key switch: Remote, with view of the pool. Key switch with 3 positions and maintained contact.





smartphone.

How can I calculate the cost of a submerged shutter with a motor in the shaft - SUBMERGED SLATTED FLOORING??

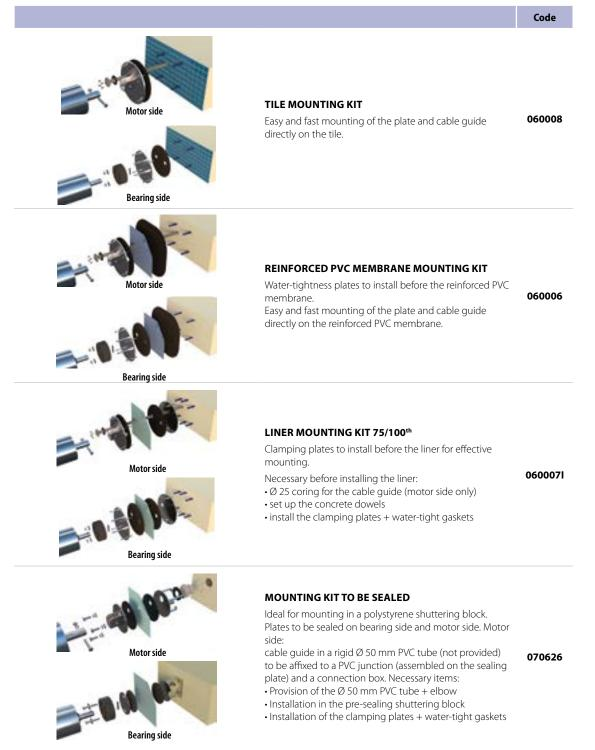
Choose and add the following items in the order of the steps below:



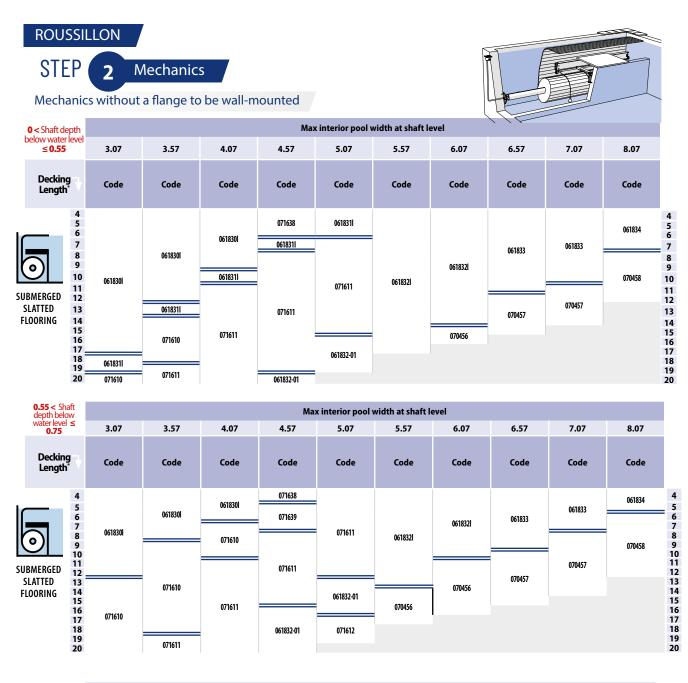


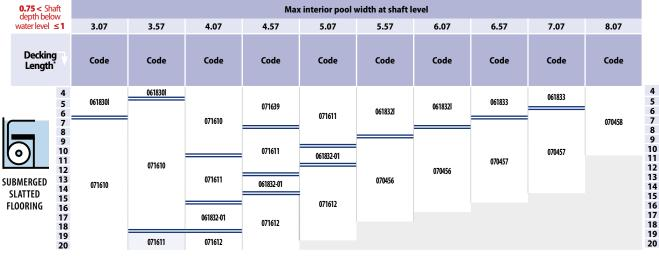


- 4 mounting kits suited to each type of build and coating for easier installation and water-tightness.
- 3 kits with plates directly screwed into the wall using the high-performance nylon dowels provided. Built-in cable guide, Ø 25 mm coring needed (motor side only). Provided with 3 m of flexible Ø 20 mm PVC tubing.
- 1 kit for concrete pre-sealing: ideal for mounting in a shuttering block. A Ø 50 mm PVC tube will be necessary for connecting to the connection box (motor side only).
- The 4 kits are equipped with a connection box to build in + insulating gel + quick connection terminals.



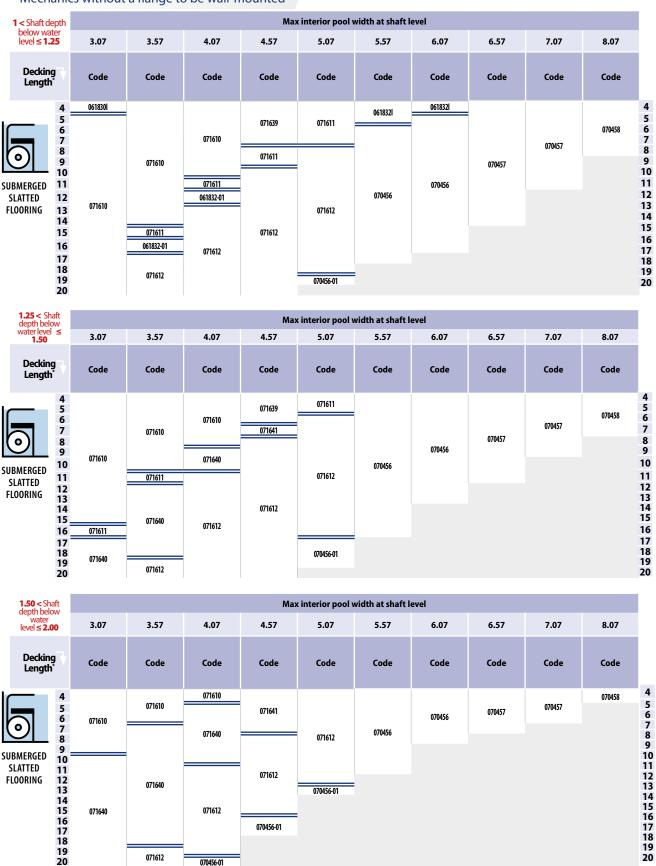
Fam. FI10F





* Decking length = interior length of pool, pit included + depth of shaft below water level

Mechanics without a flange to be wall-mounted



* Decking length = interior length of pool, pit included + depth of shaft below water level

MOTOR IN THE SHAFT – SUBMERGED SLATTED FLOORING MOUNTING FOR MECHANICS AND SUN SHELF (MP)

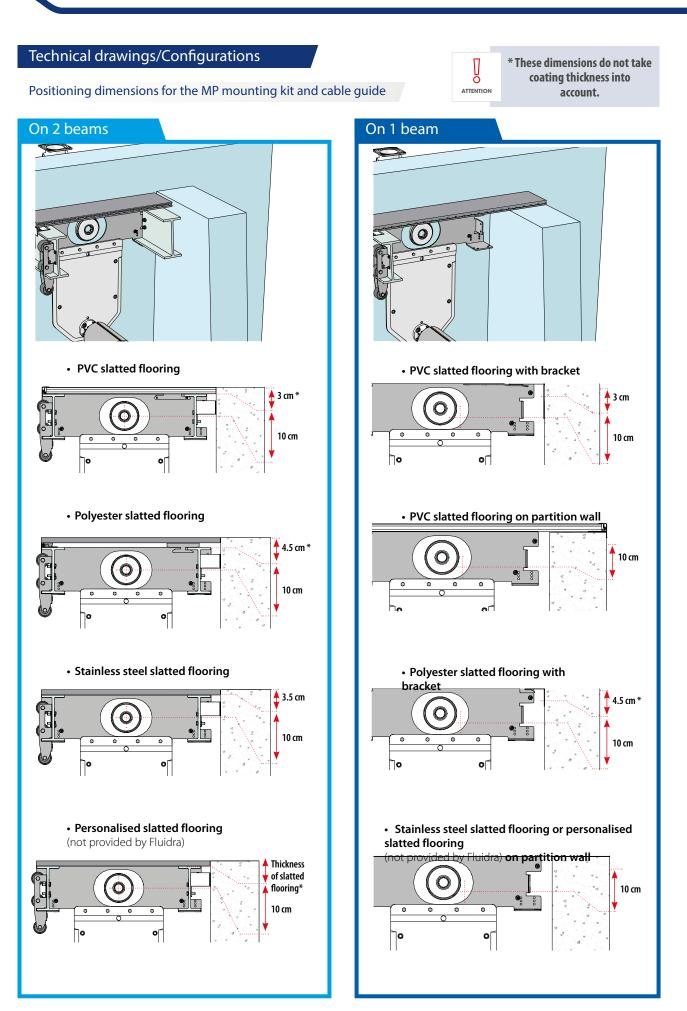


How can I calculate the cost of a submerged shutter with a motor in the shaft – SUBMERGED SLATTED FLOORING – MP mounting (mechanics and sun shelf)?

Choose and add the following items in the order of the steps below:



MOTOR IN THE SHAFT - SUBMERGED SLATTED FLOORING MOUNTING FOR MECHANICS AND SUN SHELF (MP) 🔀 ASTRALPOOL





STEP MP mounting kit (mechanics + sun shelf) To be sealed Code **Kit includes:** - 2 MP brackets 072250 - 4 waterproof gaskets

- 4 pre-seals
- 1 positioning wedge

To be screwed in: ideal for renovations Code Single kit for tiles, reinforced PVC or liners includes:

- 2 MP brackets
- 8 waterproof gaskets
- 8 screws and dowels
- 1 positioning wedge



071622

Code

072252

072251

071621

Flange (included)

STEP 2 Cable guide			
		To be screwed in:	ideal for renovations
To be sealed		Kit for TILES	
Code		Rit for TILES Plate + gasket + cable guide to b tile	e directly screwed into
070633 Connection box Ø 50 (included)		Kit for REINFORCED PVC Water-tight plate to install prior to installation of the reinforced PVC by plate + gasket + cable guide to be directly screwed in	
PVC tube Ø 50 + elbow (not included)		Kit for LINER Clamping plate + gasket to instal followed by plate + gasket + cabl screwed in	
Q	2	8-	Connection box Ø 20 mm (included)
	Wall fitting depending on coating (not included) See p.137		PVC tube Ø 20 mm (included) Ø 25 mm coring will be needed
	Connection boxes are pro with insulating gel and connection terminal	quick	

MOTOR IN THE SHAFT – SUBMERGED SLATTED FLOORING MOUNTING FOR MECHANICS AND SUN SHELF (MP) \times **Astral**pool

ROUSSILLON

STEP 3	Beam	
	Max interior pool width	Code
	Width < 4.03 m	072253
	4.03 m < Width < 5.03 m	072254
Beam with ramps	5.03 m < Width < 6.03 m	072255
REQUIRED	6.03 m < Width < 7.03 m	072256
	7.03 m < Width < 8.03 m	072257
•	Width < 4.03 m	072258
	4.03 m < Width < 5.03 m	072259
POOLSIDE Fibre beam	5.03 m < Width < 6.03 m	072260
+ wall mount block	6.03 m < Width < 7.03 m	072261
(optional)	7.03 m < Width < 8.03 m	072262









Mechanics with flanges to be mounted on MP bracket

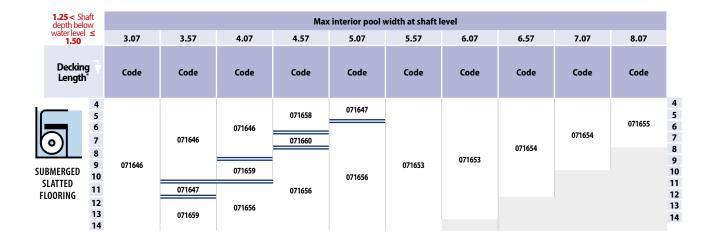
0,8 < Shaft depth					Мах	interior pool v	width at shaft l	evel				
below w level ≤	ater 1	3.07	3.57	4.07	4.57	5.07	5.57	6.07	6.57	7.07	8.07	
Decki Lengt	h	Code	Code	Code	Code	Code	Code	Code	Code	Code	Code	
	4 5	071644	071644						071650	071650		1
\bigcirc	o 6	_		071658	071647	071649	071649					
	7 8			071646		=			=	071654	071655	2
SUBMERGED SLATTED	8 9		071646									9 1
FLOORING	10 11	071646			071647	071648		071653	071654			1
	12 13		071647			071653					1	
	13 14	13			071648	071656						1 1

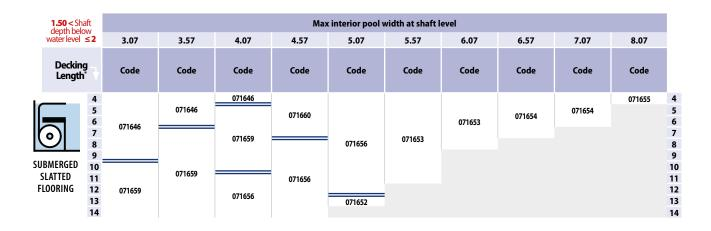
* Decking length = interior length of pool, pit included + depth of shaft below water level.



Mechanics with flanges to be mounted on MP bracket

1 < Shaft depth					Max	interior pool	width at shaft l	evel				
r	elow water ≤ 1.25		3.07	3.57	4.07	4.57	5.07	5.57	6.07	6.57	7.07	8.07
	Decking Length	ġ.∳	Code	Code	Code	Code	Code	Code	Code	Code	Code	Code
		4 5	071644			071658	071647	071649	071649			
	6	7			071646	071038	071647				071654	071655
K	्	8 9		071646		071647				071654		
SU	BMERGED	10 11	071646	071040	071647		A-44-4	071653	071653	071054		
	SLATTED FLOORING 12 13 14	12			071648	071656	071656					
			3		071656							





* Decking length = interior length of pool, pit included + depth of shaft below water level



WITH End positionWITH Contact for chlorinator











Pool (int. dimensions): up to 8 x 12 m

Power unit: With dry contact for master/slave connection with salt chlorinator. Key switch: Remote, with view of the pool. Key switch with 3 positions and maintained contact.





How can I calculate the cost of a submerged shutter with a motor in the shaft – OUT-OF-WATER SLATTED FLOORING?

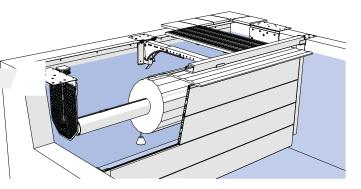
Choose and add the following items in the order of the steps below:



STEP **1** Mechanics

Mechanics with flanges to be mounted on the edge

+Easier installation and maintenance +Ideal for pools with liners and for renovations +Motor cable guide does not require drilling into the pool and liner



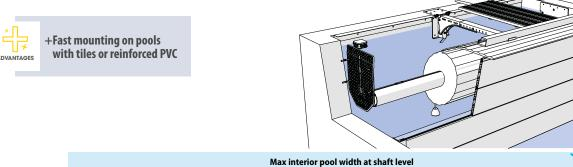
Depth			Мах	interior pool width at shaft	level		
Shaft 0.5 m		3.07	3.57	4.07	4.57	5.07	
Max int. pool length		Code	Code	Code	Code	Code	
pit included	4 5 6 7			0603141	071643	0603151	4 5 6 7
	8 9 060314l	0602141	060314I		060315l		8 9
\square		0003141				070552	10
SUBMERGED	11 12			0603151	070552		
slatted flooring	13						12 13
2	14 15		0603151	070552			14 15
	16					060316l	16
	17	· · · · · · · ·	070552		060316l		17
	18	060315l		061038l			18
	19 20		061038l				19 20
	20						20

Depth			Мах	interior pool width at shaft	level		
Shaft 0.5 m		5.57	6.07	6.57	7.07	8.07	
Max int. pool length		Code	Code	Code	Code	Code	
pit included	4 5 7 8 9 10 11 12	0603161	060316	060524	0605241	061101 070554	4 5 7 8 9 10 11 12
	13 14 15			070554	070554		13 14 15 16
	16 17 18						17 18
	19 20						19 20

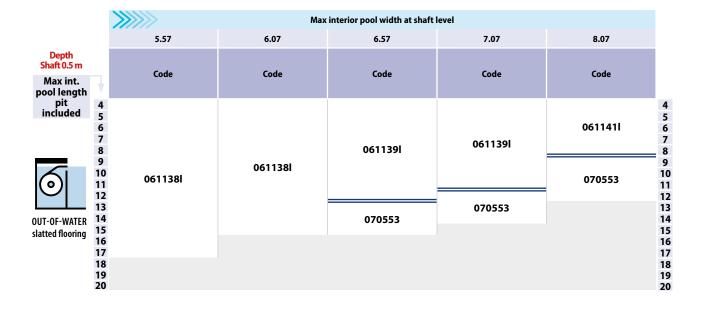
MOTOR IN SHAFT OUT-OF-WATER SLATTED FLOORING

Mechanics with flanges to be wall-mounted

ASTRALPOOL



		Max interior pool width at shaft level					
	3.07	3.57	4.07	4.57	5.07		
Depth Shaft 0.5 m Max int. pool length	Code	Code	Code	Code	Code		
included g	4 5 5 7		0611301	071642	061134I	4 5 6 7	
٤ 	3 9 0	061130l		061134l		8	
	0611201				070551	9 10	
			061134l	070551		11	
			070554			12 13	
	4 5	061134l	070551			14	
slatted flooring 1	6				061138	15 16	
	7	070551		061138l		16 17	
	8 9	0611311	0611311			18 19	
2	0 061134l					20	



27



AUTOMATIC ABOVE-GROUND COVERS

Selection guide	30
Octéo	31
Sveltéa	33
 Manual Sveltéa 	35
• Bellasun	37
Mobile Bellasun on rails	39
Zen'lt bench chest	41
• BENCH by AstralPool	43

29

ASTRALPOOL

$\times \begin{array}{l} \text{AUTOMATIC ABOVE-GROUND COVER} \\ \text{SELECTION GUIDE} \end{array}$



	OCTÉO	SVELTÉA	MANUAL SVELTÉA	BELLASUN	MOBILE BELLASUN ON RAILS	ZEN'IT
Brand						
Maximum inside pool dimensions	7.5 x 15 m	5 x 10 m	4 x 10 m or 5 x 8 m	6 x 12 m	5 x 12 m	5 x 9 m or 6 x 8 m
Management of end position	~	~	-	~	~	✓
Chlorinator master/slave connection	✓	OPTIONAL	-	-	-	~
Support	FIXED	FIXED	FIXED	FIXED	MOBILE ON RAILS	FIXED
Power supply	MAINS	MAINS	MANUAL	SOLAR	SOLAR	MAINS or SOLAR
Motor	TUBULAR 24 V	TUBULAR 24 V	-	TUBULAR 24 V	TUBULAR 24 V	TUBULAR 24 V
Stand LED solar lighting	OPTIONAL	-	-	-	-	-
Wireless control	OPTIONAL	OPTIONAL	-	-	-	OPTIONAL Incompatible with the solar version
Stand colour						
Warranty	YEAR WARRANTY	3 YEAR WARRANTY	3 YEAR WARRANTY	5 YEAR WARRANTY MOTOR	5 VEAR WARRANTY MOTOR	5 YEAR WARRANTY

For pools with water-level width:

0

ATTENTION

• Between 0 and 1.99 m: the cover does not comply with NF P90-308, regardless of the safety system in place.

• Between 2 m and 2.30 m: the cover is NF P90-308 compliant only with ABS or fabric safety systems mounted on the walls or sides.

• \geq 2.30 m: the cover is NF P90-308 compliant regardless of the safety system in place (ABS, fabric or stainless steel), mounted on the walls or sides.

OCTÉO X ASTRALPOOL



OCTÉO										
MECHANICS	depending o	Power cable n distance (D) betwe the box	en the motor and	Electrolysis cable	End position cable	Key switch cable				
	D < 15 m	15 m < D < 25 m	25 m < D < 50 m							
STANDARD	2 x 4 mm ²	2 x 6 mm ²	2 x 10 mm ²	2 x 1.5 mm ²	-	-				
Large dimensions (Codes 072018 & 072020)	2 x 4 mm ²	2 x 6 mm ²	2 x 10 mm ²	-	2 x 1.5 mm ²	3 x 1.5 mm ²				

WITH end position 💷 WITH contact for chlorinator

Stand + shaft + motor with end position + box with contact for salt chlorinator + key switch on stand



Mechanics







White/White

Anthracite Grey/White GB

Anthracite Grey/Anthracite Grey GG

072020

072018

BB





For instance, OCTÉO stand in Anthracite Grey/White for an interior pool with a width of 7.53 m & length of 15 m: Code 072020GB

Max INTERIOR POOL width	3.03 m	3.53 m	4.03 m	4.53 m	5.03 m	
Max INTERIOR POOL length	Code	Code	Code	Code	Code	
3 4 5 6		070005	072005		072011	
7 8 9	072005	072005	072011		072012	
10 11 12 13			072008	072012		
13 14 15 16 17	072008	072008	072012		072013	
Max INTERIOR POOL width	5.53 m	6.03 m	6.53 m	7.03 m	7.53 m	
Max INT. POOL length	Code	Code	Code	Code	Code	
3 4 5 6	072022	072022				
7 8 9			072023	072017	072019	
10 11 12 13	072013	072023				

072015

ASSOCIATED PRODUCTS

د د

072014

13

15 16

17

	Description		Code
+	Octéo Cover Connect APP kit - Smartphone remote control Bluetooth receiver housed inside the retraction system stand. NF P90-308 compliant	FI10F	070579
+ 📲 + 🚞	Wall-mounted remote control + Bluetooth receiver + Cover Connect APP NF P90-308 compliant	FI10F	070580
+ 📲 + 🚞	Keychain remote control + Bluetooth receiver + Cover Connect APP Not NF P90-308 compliant	FI10F	070581
	Solar-powered LED lighting Lighting on both stands, no power connection needed. Select the colour of the hood: B = White and G = Grey.		072202B
			072202G

072015

SVELTÉA X ASTRALPOOL





Aluminium shaft built into the stand for an aesthetic finish and to protect the motor from the elements



Disengageable motor to manually secure the pool.



Rolling system for improved performance



With Cover Connect option

SVELTÉA								
MECHANICS	depending on	Power cable distance (D) betwee the box	n the motor and	Electrolysis cable	End position cable	Key switch cable		
	D < 15 m	15 m < D < 25 m	25 m < D < 50 m					
STANDARD	2 x 4 mm ²	2 x 6 mm ²	2 x 10 mm ²	2 x 1.5 mm ²	-	-		

Mechanics WITH end position OPTIONAL contact for chlorinator

Stand + shaft + motor with end position + box without contact for salt chlorinator + key switch on stand



BB



BGA



White/Light Grey BGC



White/Turquoise BBT

4 stand colours available. Add the 2 or 3 letters for the selected **colour at the end of the code.** For example, SVELTÉA stand in White/White for an interior pool with a width of 3.03 m: Code **072001BB**

Max INTERIOR POOL width	3.03 m	4.03 m	5.03 m
Max INT. POOL length	Code	Code	Code
3			
4			
5			
6		072002	072002
7	072001		072002
8	072001		
9			
10			
11			
12			

	Description		Code
	Contact for chlorinator Allows the cover to be paired with a compatible chlorinator in order to reduce chlorine production when the pool is covered.	FI10F	907601
iii + 🧾	Sveltéa Cover Connect APP kit - Smartphone remote control Bluetooth receiver housed inside the retraction system stand. NF P90-308 compliant	FI10F	070561
E - 🚆 - 💽	Wall-mounted remote control + Bluetooth receiver + Cover Connect APP NF P90-308 compliant	FI10F	070572
🖉 + 📓 + 📓	Keychain remote control + Bluetooth receiver + Cover Connect APP Not NF P90-308 compliant	FI10F	070573

MANUAL SVELTÉA X ASTRALPOOL



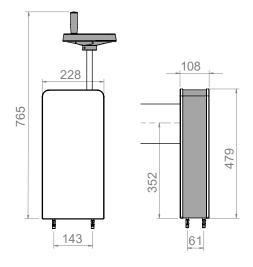





+ 4 trendy colours + Sleek contemporary finish + Compact size + Easy to install

Pool length	Coil Ø (mm) (shaft + slats)
4 m	350
5 m	380
6 m	410
7 m	440
8 m	470
9 m	490
10 m	520
11 m	540
12 m	560

Technical diagrams





Mechanics

Stand + shaft



BB







White/Anthracite Grey BGA

White/Light Grey BGC

White/Turquoise BBT

4 stand colours available. Add the 2 or 3 letters for the selected **colour at the end of the code.** For example, MANUAL SVELTÉA stand in White/White for an interior pool with a width of 3.03 m: Code **072024BB**

Max INTERIOR POOL width	3.03 m	4.03 m	5.03 m
Max INT. POOL length	Code	Code	Code
3			
4			
5			072025
6		072024	072023
7	072024	072024	
8	072024		
9			
10			
11			
12			

ASSOCIATED PRODUCTS

MOTORISED EVOLUTION KIT FOR SVELTÉA:

1 SVELTÉA retraction system stand on the motor side

+ 1 SVELTÉA motor with end position

- +1 power unit 24V DC
- + 1 assembly guide

EVOLUTION KIT		Code
White		072026B
Anthracite Grey	FI10F	072026GA
Light Grey		072026GC
Turquoise		072026BT



36

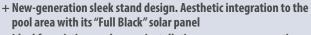








The solar panel must be exposed to sunlight and kept away from any shaded areas




- + Ideal for existing pools, easy installation, no power connection needed
- + Autonomous model powered by solar panel
- + Rilsan[®] coated aluminium stand for optimal corrosion resistance
- + Charged battery autonomy = 20 openings/closings
- + Charging regulator protecting the battery from deep discharges
- + Disengageable motor

*L ~J,

ADVANTAGES

1Ę		= W + 21 cm L	4
-	103		



Length of pool	Coil Ø (mm) (alum. shaft + slats)
4 m	370
5 m	400
6 m	430
7 m	460
8 m	480
9 m	510
10 m	530
11 m	550
12 m	580
13 m	600
14 m	620
15 m	640
16 m	650
17 m	670

Technical diagrams



Mechanics **WITH end position**

Stand + shaft + motor with end position + battery + solar panel + key switch on stand



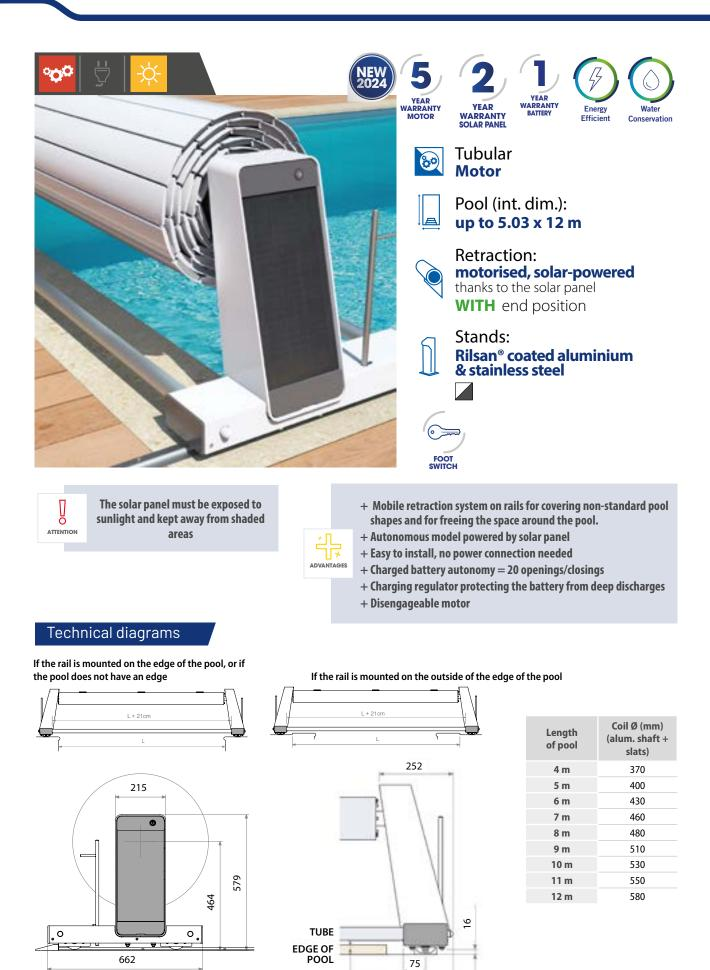


		Max INTERIO	R POOL width		
	3.03 m	3.53 m	4.03 m	4.53 m	
Max INT. POOL length	Code	Code	Code	Code	
3					
4			073000BG	073000BG	073002BG
5					07500284
6		073000BG			
7	073000BG				
8	0/500004		073002BG		
9			073001BG 0		
10				073003BG	
11			07500164	07500524	
12		-			
13		073001BG			
14		0,500104	073003BG		
15	073001BG				
16					
17					

		Max INTERIOR POOL width					
	5.03 m	5.53 m	6.03 m				
Max INT. POOL length	Code	Code	Code				
3				-			
4	073002BG		073005BG	ASSOCIATED F			
5			0,300324	ASSOCIATED			
6		073005BG		0.04000		r -	
7					Charger 24 V.		
8					-		
9	073003BG		073006BG		Code		
10		073004BG		0,300024	1		L
11					906796		
12			1	T			
13	073004BG			(
14							
15							
16							
17							

 Cover Connect is incompatible with solar-powered retraction systems. Contact with chlorinator master/slave is incompatible with solar-powered retraction systems.

MOBILE BELLASUN ON RAILS × ASTRALPOOL




Mechanics WITH end position

Stand + shaft + motor with end position + battery + solar panel + key switch on stand



If the rail is mounted on the edge of the pool, or if the pool does not have an edge, W = max. INTERIOR POOL width If the rail is mounted on the outside of the edge of the pool, W = max. width of OUTSIDE OF EDGE OF POOL


	3.03 m	3.53 m	4.03 m	4.53 m	5.03 m
Max INT. POOL length	Code	Code	Code	Code	Code
3					
4				073015BG	073015BG
5			073013BG	07301304	
6		073013BG	73013BG		
7	073013BG				
8	0,001002		073015BG		
9			073016BG	073016BG	073016BG
10			073014BG	0,001000	
11		073014BG	0,001400		
12					



ZEN'IT BENCH CHEST X ASTRALPOOL



- 3-in-1: also covers the retraction system and its stand, offering storage space for the robotic cleaner or children's toys, provides seating and a place for sunbathers to relax.
- Aesthetic: combining wood, stainless steel and white aluminium (or PVC), the ZEN'IT bench chest will suit all styles of surroundings.
- Modular: the retraction system is independent of the cover, which makes it possible to cover existing above-ground retraction systems.



Ext. dimensions









Recommended installation on concrete, tile or sandstone decks.

* For solar version

is an aesthetically pleasing solution to organise your customers' pool space.



Choose: structure + and/or cover + and/or mechanics

1. Identify the number of modules depending on the pool dimensions

W = pool width (m)	Max length of pool (m)	Minimum number of modules	B = total length of bench (m)
≤ 3		3	3.6
≤ 4.2	9	4	4.8
≤ 5		5	6
≤ 5.4	0	5	6
≤ 6	8	6	7.2







A kit with a solar panel built into a wooden panel + a charge regulator + a 24-V battery (same motor as the mains version)

ASSOCIATED PRODUCTS



Description		Code	Unit. €/excl. tax 2024
Zen'It Cover Connect APP kit - Smartphone remote control Bluetooth receiver housed inside the retraction system stand. NF P90-308 compliant	FI10F	070571	369.50
Wall-mounted remote control + Bluetooth receiver + Cover Connect APP NF P90-308 compliant	FI10F	070549	679.00

2. The structure

			Code
Set of 2 end modules	1 set/bench	FI10F	062001
Intermediate module	No. modules - 2	FI10F	062002
Option for intermediate modules: hinge kit + actuators (per pair)	1/module	FI10F	062004

3. Cover

			Code
Upper wooden panel	1/module	FI10F	907621
Vertical white PVC panel	2/module	FI10F	907622
Vertical white aluminium panel	2/module	FI10F	907618

4. Mechanics

Pool retraction system: max POOL INTERIOR width		Code
Width \leq 4 m / Length \leq 9 m	FI10F	062007
$4 \text{ m} < \text{Width} \le 5 \text{ m} / \text{Length} \le 6 \text{ m}$	FI10F	062008
4 m < Width ≤ 5 m / 6 m < Length ≤ 9 m	FI10F	062009
5 m < Width \leq 6 m / Length \leq 8 m	FI10F	062010
Solar powered as an option - Incompatible with COVER CONNECT	FI10F	062016
length of inside of pool steps included: up to 0 m		

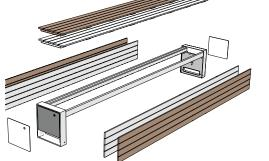
Length of inside of pool, steps included: up to 9 m.

BENCH BY ASTRALPOOL X ASTRALPOOL







CUSTOMISABLE BENCH - SOLD WITH OR WITHOUT COVER



*For customised covers (e.g. exotic wood), the customer may add their own 100 x 20 mm surfaces (only order dedicated mounting kits).





- · Designed to support the weight of one person, the bench provides a space for relaxation by the pool.
- Electric or solar power supply
- Disengageable motor
- Easy to install: delivered disassembled; assembly method similar to an aboveground retractor system.



71 cm

Petit banc

Dimensions max du bassin escalier inclus AVEC HABILLAGE LATÉRAL : 5 x 7 m SANS HABILLAGE LATÉRAL : 5 x 9 m

Grand banc

Dimensions max du bassin escalier inclus AVEC HABILLAGE LATÉRAL : 5 x 10 m SANS HABILLAGE LATÉRAL : 5 x 12 m

Largeur bassin + 40 cm





COMPONENT DETAILS COVER



Slats	46 - 47
Steps	46 - 47
Safety systems	48
Cover Connect	50
Additional components for an OUT-OF-WATER SUN SHELF: - slatted flooring - beam & box - fence kit - anti-bending bracket	52
a SUBMERGED SUN SHELF: - casing - slatted flooring - fibre beam	57
Replacement parts	62
Technical specifications	64
	Safety systems Cover Connect Additional components for an OUT-OF-WATER SUN SHELF: - slatted flooring - beam & box - fence kit - anti-bending bracket Additional components for a SUBMERGED SUN SHELF: - casing - slatted flooring - fibre beam - anti-bending bracket Replacement parts

45



PVC slats



Water

Conservation

DESCRIPTION

• Width: 71 mm Thickness: 17 mm

Anti-stain and anti-UV PVC

• The width of the cover can be adjusted. A cap welded to the end of each slat and a

20-mm fin provide water-tightness and a clean finish.

- These fins can be replaced with 10- or 30-mm fins.
- Thermal resistance of slats(*thermal insulation*): 0.18 m² K/W.




+ Slats assembled by 7 (0.5 m) + Faster installation



Efficiency compliant with the NF EN 17645:2022 standard

Max interior pool WIDTH	White	Sand	Grey	Mid-Grey
width ≤ 3.53 m	060540	0604921	060645	061857
3.53 m < width ≤ 4.03 m	0604001	060406I	060647	061858
4.03 m < width ≤ 4.53 m	060526l	060493I	060648	061859
4.53 m < width ≤ 5.03 m	0604021	060407I	060649	061860I
5.03 m < width ≤ 5.53 m	0605271	060494I	060650	061861I
5.53 m < width ≤ 6.03 m	060404I	0604081	060651	061862
6.03 m < width ≤ 7.03 m	0604051	0604091	060652	061863
7.03 m < width ≤ 8.03 m	0603991	060418I	060653	061864
8.03 m < width ≤ 9.03 m	0605821	060586	0612621	061865
9.03 m < width ≤ 10.03 m	0605831	060587	061406	061866
10.03 m < width ≤ 11.03 m	0603901	060588	061407	061867

Steps with PVC slats



PVC slat + step cut depending on configuration.

Steps with PV	C slats	White	Sand	Grey	Mid-Grey
	Bracket cut ø ≤ 3 m	060414I	0604201	060896	061868
Daman	Bracket cut 3 m < ø ≤ 4 m	060416I	0604221	060897	061869
Roman	Cut to shape ø ≤ 3 m	060700I	0607021	060850	061870
	Cut to shape 3 m < $\emptyset \le 4$ m	0607011	060703I	060851	061871
Chucimht	Base max 2 m / Depth 1.5 m	0604281	0604321	060898	061872
Straight	Base max 2.5 m / Depth 2 m	060430I	060434I	060899	061873
	Bracket cut base max 3 m	0604401	0604441	060900	061874
- .	Bracket cut base max 4 m	060442I	0604451	060901	061875
Trapezium	Cut-to-shape base max 3 m	060708I	0607101	060902	061876
	Cut-to-shape base max 4 m	0607091	0607111	060903	061877

DESCRIPTION





Cut flat rate	Code
Bracket cut flat rate	060413I
Cut-to-shape flat rate	060814

Bracket cut

POLYCARBONATE SLATS 🔀 ASTRALPOOL

POLYCARBONATE slats	Water Conservation			PVC and POLYCARBONATE slats are designed for use in sun-exposed areas. They must under no circumstances
Impact resistance: a polycarbonate slat is about slat (it has passed the 45 mm hail trial compliance Durable: ages very well thanks to its UV protect Slats are compatible with submerged mechanics A contemporary range with 3 colours: ass	e test) tion layer on the top and ZEN'IT bench.	p of the slat.		be partially or fully covered by a tarpaulin or any other item. Heat accumulation could lead to irreversible warping.
Polycarbonate slats are not compatible with pools containing water treated with bromine.	3			Translucent blue/Black Translucent blue cap
Efficiency compliant with the NF EN 17645:2022 standard	6	6	(Metallic Grey/Black Transparent cap
Max interior pool WIDTH	Translucent blue/ Black	Transparent/ Black*	Metallic Grey/ Black	
Width ≤ 3.53 m	070640	070643	070646	Transparent/Black
$3.53 \text{ m} < \text{width} \le 4.03 \text{ m}$	061547	070043	070266	Black cap
4.03 m < width ≤ 4.53 m	070641	070644	070647	
4.53 m < width ≤ 5.03 m	061548	070421	070265	
5.03 m < width ≤ 5.53 m	070642	070645	070648	
5.53 m < width ≤ 6.03 m	061549	070422	070267	
6.03 m < width ≤ 7.03 m	061550	070423	070268	
7.03 m < width ≤ 8.03 m	061551	070424	070269	

316L STAINLESS STEEL ROLLER TRACK Can only be adapted to AstralPool beams

For optimal retraction of the submerged cover with polycarbonate slats, it is recommended to install roller tracks on the beam.*

316L stainless steel roller tracks	Code
OUT-OF-WATER Beam	069959
SUBMERGED beam	069949

SUBMERGED SUN SHELF

OUT-OF-WATER Sun Shelf

	PRACTICAL INFORMATION		
	Pool width		
Width ≤ 3	.03 m	2	
3.03 < width	3.03 < width ≤ 5.03m		
5 < width. ≤	4		
7.03 < w	idth	5	

POLYCARBONATE slat steps



POLYCARBON	ATE SLAT STEPS	Translucent blue/ Black	Transparent/ Black*	Metallic Grey/ Black
Roman	Bracket cut Ø < 3 m	061604I	070425	070270
Koman	Bracket cut 3 m < Ø < 4 m	061605I	070426	070271
Cture: up t	Base max 2 m / Depth 1.5 m	061606l	070427	070272
Straight	Base max 2.5 m / Depth 2 m	061607I	070428	070273
Tuo u o minum	Bracket cut base max 3 m	061608I	070429	070274
Trapezium	Bracket cut base max 4 m	0616091	070430	070275

POLYCARBONATE slat + step cut depending on configuration.

*Manufacturing lead time approx. 4 weeks for this colour



Mounting on the EDGE or on the WALL for the 3 solutions



The number of safety systems depends on pool width. Depending on the dimensions specified on the purchase order, we reserve the right to change the number of safety systems in order to comply with the NF P90-308 standard.

Safety flange mounting





How many safety systems for an above-ground cover with no cover?				How m above-ground cove	any safety sys er with a cover		
	Number of safe	ty systems re	quired		Number of sa	afety systems	required
WIDTHS max interior pool	Retraction system side	Step side	Total	WIDTHS max interior pool	Retraction system side	Step side	Total
width ≤ 3 m	2	2	4	width ≤ 3 m	0	2	2
$3 \text{ m} < \text{width} \le 5 \text{ m}$	3	3	6	$3 \text{ m} < \text{width} \le 5 \text{ m}$	0	3	3
5 m< width \leq 7 m	4	4	8	5 m< width ≤ 7 m	0	4	4
7 m < width	5	5	10	7 m < width	0	5	5

Code

FABRIC SYSTEM	TO BE INSTALLED ON A WHITE WALL		070316
	To BE INSTALLED ON A WHITE EDGE	FI10F	070335
ABS	TO BE INSTALLED ON A WHITE WALL	RPPRA	0690511
SYSTEM	To BE INSTALLED ON A WHITE EDGE	RPPRA	069049I
	TO BE INSTALLED ON A WALL with White PVC strap	FI10F	070317F
	TO BE INSTALLED ON AN EDGE with WHITE PVC strap	FI10F	070321F
	TO BE INSTALLED ON A WALL with Sand PVC strap	FI10F	070322F
STAINLESS	TO BE INSTALLED ON AN EDGE with Sand PVC strap	FI10F	070324F
STEEL	TO BE INSTALLED ON A WALL with Grey PVC strap	FI10F	070328
SYSTEM	TO BE INSTALLED ON AN EDGE with Grey PVC strap	FI10F	070330F
	TO BE INSTALLED ON A WALL with Mid-Grey PVC strap	FI10F	070329F
	TO BE INSTALLED ON AN EDGE with Mid-Grey PVC strap	FI10F	070332F

COVER CONNECT, remote control for above-ground retraction system



An AstralPool exclusive: **Bluetooth & radio frequency connection**

3 remote control options:

- Wireless wall-mounted control unit
- Cover Connect mobile application
- "Keychain" remote control

Not available with solar-powered retraction systems



Bluetooth receiver built into the stand **OPTIONAL**







Wireless wall-mounted control unit



- + With Bluetooth directly built into the casing.
- + With high-performance radio antenna.
- + 4-key keyboard locked with a code.

Mobile application

COVER CONNECT mobile application



NF P90-308 compliant

- Opens & closes the cover using a Bluetooth connection, with distance limitation.
- Access secured by password.
- Easy installation.
- Automatic connection to the control unit or the receiver in the stand: optional, for all above-ground automatic cover **models** (not compatible with solar-powered models)
- Guided pairing procedure for easier installation.
- Access to product documentation.

Flexibility

- Compatible with Android & iOS (to be downloaded on the Play Store & App Store).
- Available in 8 languages.
- Can be paired with an unlimited number of smartphones.
- Can be paired with 2 wall-mounted remote controls and 2 keychain remote controls.
- Free application, no subscription



Model	Bluetooth receiver Use with application alone	Wall-mounted control unit alone If Bluetooth receiver has already been purchased	Control unit + Bluetooth receiver + Application	Keychain remote con- trol + Bluetooth recei- ver + Application	Keychain remote control alone If Bluetooth receiver has already been purchased Keychain remote control not compliant with the NF P90-308 standard
	Code	Code	Code	Code	Code
OCTÉO	070579	070562	070580	070581	907672
SVELTÉA	070561	070562	070572	070573	907672
ZEN'IT	070571	070562	070549	070550	907672



The COVER CONNECT remote control solution

is compatible with the range of AstralPool automatic above-ground **covers** (not compatible with Carlit Eco and solar-powered retraction systems)



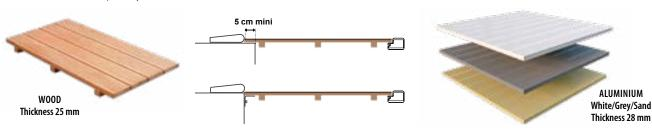
ADDITIONAL COMPONENTS FOR OUT-OF-WATER SUN SHELF

Out-of-water slatted flooring

Out-of-water slatted flooring rests on the beam on one side and on the other side: - on the edge with the edges set at least 5 cm away OR

- on a bracket, sold separately

ASTRALPOOL




	Wood	Aluminium		
	Exotic wood	White	Sand	Grey
Dimensions	Code	Code	Code	Code
700 x 1,000 mm	0699211	0699191	060787	061170
950 x 1,000 mm	0699221	069917I	060788	061171
Made to measure*: price per ml Max depth 1.50 m	069923-01	0699181	060789	061172

* Lead time of approx. 4 weeks for customised manufacturing. - For aluminium slatted flooring, the length must be a multiple of 125 mm

ASSOCIATED PRODUCTS ()) -

Stainless steel bracket for slatted flooring with a length of 2.5 m to be recut - 70 x 70 mm. With seals, screws and dowels.

Stainless steel bracket



Code

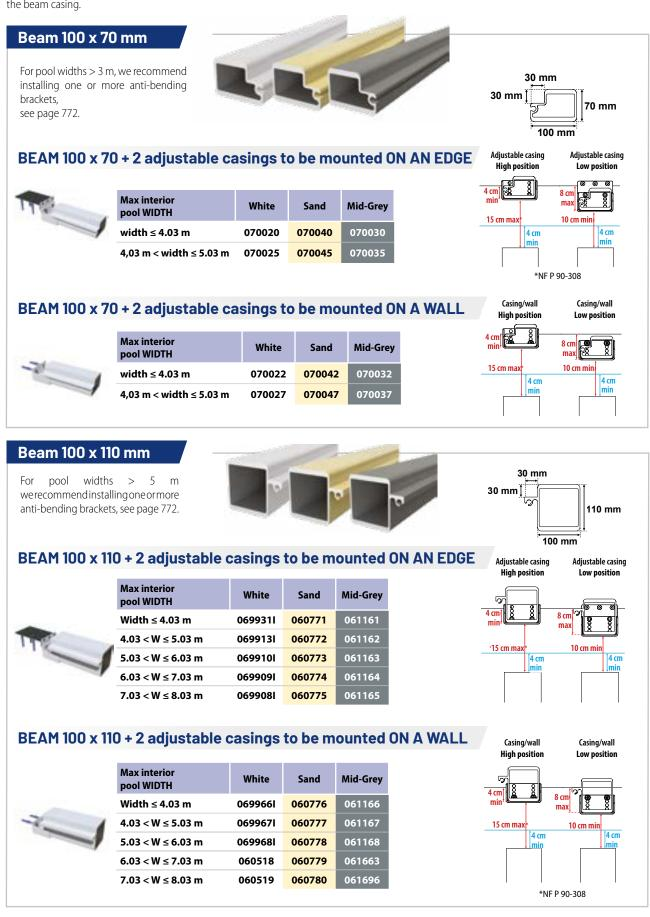






Beam kit = beam + mounting boxes

For built fence or existing PVC fence mounted on wall. Not compatible with an existing PVC fence mounted on the beam casing.



53

ASTRALPOOL

Fence kit = beam + beam casings + partition fence



+ Wall mounting: ideal for pools with a tile or reinforced PVC coating.
 + Provided with PVC partition fence with stainless steel reinforcements. The fence is made of PVC boards, height 250 mm, thickness 24 mm.

BEAM 100 X 70 + 2 casings + 2 fence mounts + Fence

		Pool	VIDTH
DEPTH	Colour	≤ 4 m	≤ 5 m
of pool (mm)		Code	Code
	White	072142B	072143B
855 < D ≤ 1,055	Sand	072142S	072143S
	Grey	072142G	072143G
1,055 < D ≤ 1,135	White	072144B	072145B
	Sand	072144S	072145S
	Grey	072144G	072145G
	White	072146B	072147B
1,135 < D ≤ 1,305	Sand	072146S	072147S
	Grey	072146G	072147G
	White	072148B	072149B
1,305 < D ≤ 1,385	Sand	072148S	072149S
	Grey	072148G	072149G
	White	072150B	072151B
1,385 < D ≤ 1,555	Sand	072150S	072151S
	Grey	072150G	072151G
	White	072152B	072153B
1,555 < D ≤ 1,700	Sand	072152S	072153S
	Grey	072152G	072153G

A A A A A

Diagram of total pool height



BEAM 100 X 110 + 2 casings + 2 fence mounts + Fence

		Pool WIDTH		
DEPTH of pool (mm)	Colour	≤ 4 m	≤ 5 m	≤ 6 m
	Colour	Code	Code	Code
	White	072154B	072155B	072156B
855 < D ≤ 1,055	Sand	072154S	072155S	072156S
	Grey	072154G	072155G	072156G
1.055	White	072157B	072158B	072159B
1,055 < D ≤ 1,135	Sand	072157S	072158S	072159S
1,155	Grey	072157G	072158G	072159G
1 125 - D -	White	072160B	072161B	072162B
1,135 < D ≤ 1 <i>.</i> 305	Sand	072160S	072161S	072162S
1,505	Grey	072160G	072161G	072162G
1 205 . D .	White	072163B	072164B	072165B
1,305 < D ≤ 1,385	Sand	072163S	072164S	072165S
1,505	Grey	072163G	072164G	072165G
1 205 × D ×	White	072166B	072167B	072168B
1,385 < D ≤ 1,555	Sand	072166S	072167S	0721685
.,	Grey	072166G	072167G	072168G
1 555 × D ×	White	072169B	072170B	072171B
1,555 < D ≤ 1.700	Sand	072169S	072170S	0721715
.,,	Grey	072169G	072170G	072171G



Diagram of total pool height



WALL MOUNT



ADDITIONAL COMPONENTS FOR OUT-OF-WATER SUN SHELF ×

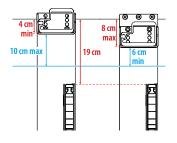
Fence kit = beam + beam casings + partition fence

EDGE MOUNT

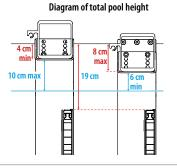




Diagram of total pool height



Hung liner freed



	+ Mounting on edge: ideal for a pool with a liner coating
	+ The fence, beam and its stand, and flanges are mounted on the edge: frees the hung liner without taking apart the
ADVANTAGES	edges
	+ The fence can be removed without taking the bracket apart

+ Beam casings mounted on the fence bracket

BEAM 100 X 70 + 2 casings + 2 fence mounts + Fence

		Pool WIDTH		
DEPTH of pool (mm)	Colour	≤ 4 m	≤ 5 m	
		Code	Code	
	White	072172B	072173B	
855 < D ≤ 1,055	Sand	072172S	072173S	
	Grey	072172G	072173G	
	White	072174B	072175B	
1,055 < D ≤ 1,135	Sand	072174S	072175S	
	Grey	072174G	072175G	
	White	072176B	072177B	
1,135 < D ≤ 1,305	Sand	072176S	072177S	
	Grey	072176G	072177G	
	White	072178B	072179B	
1,305 < D ≤ 1,385	Sand	072178S	072179S	
	Grey	072178G	072179G	
	White	072180B	072181B	
1,385 < D ≤ 1,555	Sand	072180S	0721815	
	Grey	072180G	072181G	
	White	072182B	072183B	
1,555 < D ≤ 1,700	Sand	0721825	072183S	
	Grey	072182G	072183G	

BEAM 100 X 110 + 2 casings + 2 fence mounts + Fence

DEPTH	Colour	Pool WIDTH		
of pool (mm)		≤ 4 m	≤ 5 m	≤6 m
		Code	Code	Code
	White	072184B	072185B	072186B
855 < D ≤ 1,055	Sand	072184S	072185S	072186S
	Grey	072184G	072185G	072186G
	White	072187B	072188B	072189B
1,055 < D ≤ 1,135	Sand	072187S	072188S	072189S
	Grey	072187G	072188G	072189G
	White	072190B	072191B	072192B
1,135 < D ≤ 1,305	Sand	072190S	0721915	072192S
	Grey	072190G	072191G	072192G
	White	072193B	072194B	072195B
1,305 < D ≤ 1,385	Sand	072193S	072194S	072195S
	Grey	072193G	072194G	072195G
	White	072196B	072197B	072198B
1,385 < D ≤ 1,555	Sand	072196S	072197S	072198S
	Grey	072196G	072197G	072198G
	White	072199B	072200B	072201B
1,555 < D ≤ 1,700	Sand	0721995	072200S	0722015
	Grey	072199G	072200G	072201G

ADDITIONAL COMPONENTS FOR **OUT-OF-WATER SUN SHELF**

Telescopic universal anti-bending bracket

DESCRIPTION

ASTRALPOOL

Anti-bending brackets are made from 316L stainless steel, ensuring maximum corrosion resistance. 2 versions available depending on slatted flooring length:

Can be adjusted between 650 and 1,080 mm

- Can be adjusted between 1,080 and 1,500 mm
- 3 colours: White, Sand and Mid-Grey (only the visible part is coloured).

Mounting: nylon gaskets with A4 stainless steel screws.

Pool width	Number of anti- bending brackets needed			
For a 100 x 70 mm beam				
≤ 3,03	0			
≤ 5,03	1			
> 5.03	On request			
For a 100 x 1	10 mm beam			
≤ 5,03	0			
≤ 7.03	1*			
≤ 8.03	2*			
> 8.03	On request			

*For beams \geq 5.03 m mounted on the wall, an additional anti-bending bracket is required.

Anti-bending bracket to be mounted on EDGE

Length of slatted flooring	White	Sand	Mid-Grey
Slatted flooring between 650 and 1,080 mm	072131B	072131S	072131G
Slatted flooring between 1,080 and 1,500 mm	072132B	0721325	072132G



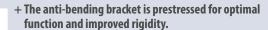
Total weight of the bracket to mount on the edge: 13.4 kg

Anti-bending bracket to be mounted on WALL

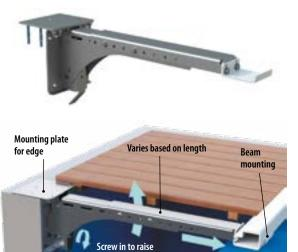
Length of slatted flooring	White	Sand	Mid-Grey
Slatted flooring between 650 and 1,080 mm	072129B	0721295	072129G
Slatted flooring between 1,080 and 1,500 mm	072130B	0721305	072130G



Total weight of the bracket to mount on the wall: 11.6 kg



- + Maximum corrosion resistance. ADVANTAGES
 - + Can be installed in two ways: on the edge or the wall.



Adjustable



L ¥

Submerged casing

- Submerged PVC casing, ideal for renovations, easy to install. Added value of this solution: the casing hides the retraction system & the cover, creating a submerged sun shelf.
- The casing is available with two different heights to adjust to various pool types: 950 mm and 1,200 mm. The PVC cover can easily be recut on site, if needed.
- Max pool dimensions:
 - 8 x 17 m for cover **950 x 950 mm**
 - 8 x 23 m for cover **950 x 1,200 mm** (dimension not available for resin-coated wood finish)
- Composed of 3 fibre beams and a PVC cover available in several colours or resincoated wood (this finish is not available for casing 950 x 1,200 mm)
- The cover is delivered as 750-mm wide PVC panels, which are easy to recut on site to adapt to the width of the pool.
- The submerged retraction system is sold separately.





PVC resin-coated WOOD



White PVC

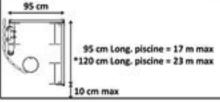


PVC Sand



PVC Mid-Grey





Compose your submerged casing:

- 1. Beam kit
- 2. Cover

1. Choose your beam kit

The beams will be cut at the plant to the exact width of the pool as specified on the purchase order. Max. width = 8 m Beams delivered with mounting brackets for the wall.

-	
Kit of 3 beams with brackets and quiding	

ramps Max interior pool width	Code
W ≤ 4.03 m	060016
4.03 < W ≤ 5.03 m	060017
5.03 < W ≤ 6.03 m	060018
6.03 < W ≤ 7.03 m	060019
7.03 < W ≤ 8.03 m	060020

2. Choose your cover

The PVC coating is provided as 750-mm wide panels to be cut to the width of the pool. Provided with mounting and finish covers.

1 unit = 1 horizontal slatted floor + 1 vertical slatted floor

PVC cover for submerged casing	Dimensions	Code
White		060014BL
Sand		060014S
Grey	950 x 950 mm	060014G
Resin-coated wood		060014BO
White		060013BL
Sand	950 x 1,200 mm	060013S
Grey		060013G

Submerged slatted flooring

Solution 1: PVC SLATTED FLOORING



- + More economical
- + 4 finishes: Resin-Coated Wood, White, Sand, Mid-Grey
- + Lightweight and easy to handle
- + Easy to cut on site
- + Can be covered with 150/100 reinforced PVC
- Thickness: 28 mm

ASTRALPOOL

- Delivered as 750-mm wide panels to be cut on site to the width of the pool.
- Compatibility: can be mounted on the FIBRE beam
- Provided with mounting and finish covers. (See configurations)
- Price based on slatted flooring plates

RESIN WOOD PVC finish

- High-quality resin textured imitation wood, non-slip with realistic wood veining.
- High resistance to chlorine, salt water and UVs.
- Rot-proof.

PRACTICAL INFORMATION

COLOUR PVC Finish

- Refined finish: one grooved side/one smooth side
- Can be covered with 150/100 reinforced PVC.
- This selection of 3 slatted flooring colours offers good harmonisation with the single-coloured or printed reinforced membrane.

For placing reinforced PVC:

It is recommended to use a non-slip 150/100 reinforced membrane. It can be soldered with hot air or glued with PVC glue directly onto the surface of the slatted flooring.

Choose the colour of the PVC slatted flooring to match that of the reinforced membrane for the best possible finish.





For a perfect finish of the submerged sun shelf: Finish cover available in the full range of **PVC RESIN WOOD & COLOUR slatted flooring**

- PVC cover for a clean finish and easier installation of the submerged sun shelf.
- Mounting cover to be screwed in to a fibre beam and built fence.
- Glazing to clip to the mounting cover for a perfect finish.
- Rounded edges to avoid the risk of blocking the slats.
- PVC, RESIN-COATED WOOD & COLOUR FINISHES





Configuration	Description	Dimensions	PVC Finish	Code	Accessories to add	
			Resin-coated wood White	060011BO 060011BL	-	
	PVC slatted	950 x 750 mm	Sand	060011S	Beam with ramp	
10-	flooring on		Grey	060011G	Beam with ramp	
	partition wall + 2 mounting			White	060010BL	+ Beam without ramp
16-	covers	1,200* x 750 mm	Sand	060010S	(at the centre of the slatted flooring)	
	+ 2 glazing	/ 50 11111	Grey	060010G	Reinforcement for PVC	

* Beyond 950 mm, add an additional fibre beam to the centre of the PVC slatted flooring to avoid bending or add reinforcements for slatted flooring.

Optional c	onfigurations		Code	Accessories to add
	PVC slatted flooring mounting kit on brackets	071616	Beam with ramp	
U		(1 kit per slatted floor including 2 stainless steel hooks)		+ stainless steel bracket
	PVC slatted flooring mounting kit on 2 beams (1 kit per slatted floor including 2 stainless steel hooks)	070630	Beam with ramp	
17	귀:1	Configuration limited to 8 m	0,0000	+ Poolside beam

ADDITIONAL COMPONENTS FOR SUBMERGED SUN SHELF



Submerged slatted flooring

+ Verv riaid

ADVANTAGES

• Thickness: 23 mm

+ Invisible mounting

+ Easy to cut on site

• Slatted flooring made of polyester resin reinforced with glass fibre. Rot-proof and resistant to chemicals.

Excellent adherence of tiles to the silica non-slip surface.

· Mounting system included with all slatted flooring.

Compatibility: mounted on the FIBRE beam

• Max. length of slatted flooring: 1,200 mm


· Can be recut easily on site, if needed

· Price based on slatted flooring plates

3 SOLUTIONS

Solution 2: POLYESTER SLATTED FLOORING (tiles or flexible)





For tilina:

It is recommended to use non-slip tiles designed for pools. It is recommended to stick it to the non-slip surface with epoxy glue and a highly-resistant seal designed for pools. No need to scratch the surface.

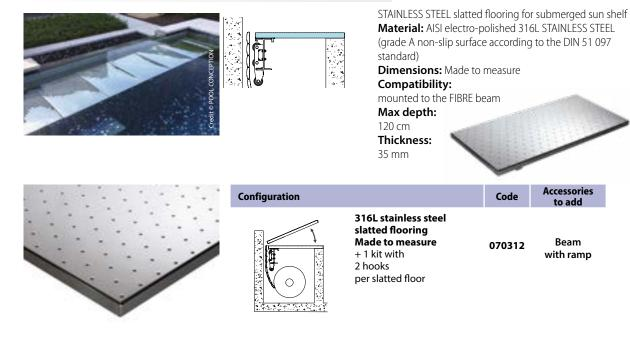
For placing reinforced PVC:

it is recommended to use a non-slip 150/100 reinforced membrane. It is recommended to glue it on a smooth surface using nitrile rubber glue, code 30504614.

Configurations	Description	Dimensions	Weight - Out-of-water	Code	Accessories to add
	Slatted flooring on brackets + stainless steel brackets + 1 mounting cover + 1 kit of	885 x 1,000 mm	20 kg	072203	Beam
	2 stainless steel hooks and 2 clips per slatted floor	1,000 x 1,200 mm	25 kg	072204	with ramp
4	Slatted flooring on 2 beams + 1 mounting cover + 1 kit of 2 stainless steel hooks and 2	885 x 1,000 mm	20 kg	072240	Beam with ramp
	clips per slatted floor Configuration limited to 8 m	1,000 x 1,200 mm	25 kg	072239	+ Poolside beam

Fam. FI10F

Solution 3: STAINLESS STEEL SLATTED FLOORING



* lead time of approx 5 weeks



ADDITIONAL COMPONENTS FOR SUBMERGED SUN SHELF

Beam

Fibre beam

Material: Glass fibre reinforced polyester (GRP) with external surface covered with a grey thermoplated membrane (RAL 7030).

Dimensions: 200 x 100 m

Max length: 12 m

ADVANTAGES

Mounting: 316L stainless steel casing to be mounted on a wall or pre-seal

Compatibility: with all types of slatted flooring (coloured PVC, coloured flexible PVC, resin-coated wood PVC, flexible or tiled POLYESTER RESIN, STAINLESS STEEL).

+ No anti-bending bracket up to 8.03 m

+ The fibre beam can accommodate all types of submerged slatted flooring

- + No alteration in chlorinated & salt water
- + Easy to cut

	Max interior pool WIDTH	Code
	Width ≤ 4.03 m	070361
	4.03 m < width ≤ 5.03 m	070362
Fibre beam WITH	5.03 m < width ≤ 6.03 m	070363
RAMPS + beam	6.03 m < width ≤ 7.03 m	070364
casings	7.03 m < width ≤ 8.03 m	070365
	8.03 m < width ≤ 12.03 m	070366
B —	Width ≤ 4.03 m	070356
Fibre beam	4.03 m < width ≤ 5.03 m	070357
WITHOUTRAMPS	5.03 m < width ≤ 6.03 m	070358
+ beam casings	6.03 m < width ≤ 7.03 m	070359
(reinforcement)	7.03 m < width ≤ 8.03 m	070360
	Width ≤ 4.03 m	072234
C	4.03 m < width ≤ 5.03 m	072235
POOLSIDE fibre beam +	5.03 m < width ≤ 6.03 m	072236
drilled beam casings + wall-mounting block	6.03 m < width ≤ 7.03 m	072237
	7.03 m < width ≤ 8.03 m	072238

Fam. FI10F

The casings provided with the fibre beam should be mounted directly on the wall. Optional pre-sealing is available:

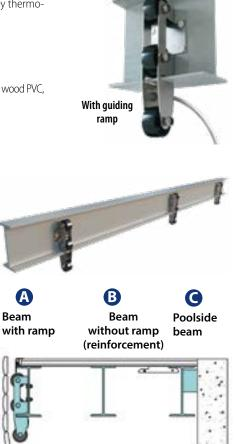
Stainless steel casing for submerged beam (A) B 2 wall brackets + screw + seals	070560	PR
Drilled stainless steel casing for poolside beam 💽+ wall- mounting block	070631	

mounting block 2 wall-mounting brackets + screws + seals + 1 partition mounting

2 pre-seals

to mount the beam casings Fam. Fl10F

Poolside	Thickness	Weight ney m	Section	
Poolside		Weight per m	Height	Width
Beam length ≤ 6 m	6 mm	6.3 kg/m	200 mm	100 mm
$6 \text{ m} < \text{beam length} \le 8 \text{ m}$	10 mm	7.5 kg/m	200 mm	100 mm
8 m < beam length ≤ 12 m	6 mm	6.3 kg/m	200 mm	100 mm



Stainless steel casings for improved mechanical durability of the beam



Anti-bending bracket required if the pool is wider than 8 m



CTICAL

Code

070264



Telescopic universal anti-bending bracket

Anti-bending brackets are made from 316L stainless steel, ensuring maximum corrosion resistance.

- 2 versions available depending on slatted flooring length:
- Can be adjusted between 650 and 1,080 mm
- Can be adjusted between 1,080 and 1,500 mm
- Mounting: nylon gaskets with A4 stainless steel screws.
- + The anti-bending bracket is prestressed for optimal function and improved rigidity.
- + Maximum corrosion resistance.
- + TO be mounted on the built fence of the submerged sun



ADVANTAGES

shelf



For a submerged retraction system, an anti-bending bracket is required if the pool is more than 8 m wide.

Brackets for a slatted flooring length	Code
between 650 and 1,080 mm	072129B
between 1,080 and 1,500 mm	072130B



Stainless steel bracket for slatted flooring with a length of 2.5 m to be recut. 70 x 70 mm. With seals, screws and dowels.


Stainless steel bracket

Code

070254

Reinforcements for PVC slatted flooring





Stainless steel bars to slide into PVC slatted flooring > 950 mm 1 kit = 2 bars per slatted floor with a length of 1.2 m to be recut.

Code

071625



ASTRALPOOL \land \times SPARE PARTS AND ACCESSORIES

Slats	1			
	WHITE	SAND	GREY	MID-GREY
Fin 10 mm right or left	Code	Code	Code	Code
Right	061463	061466	061465	061843
Left	061467	061470	061469	061844

	WHITE	SAND	GREY	MID-GREY
Fin 20 mm right or left	Code	Code	Code	Code
Right	061479	061482	061481	061845
Left	061483	061486	061485	061846

	\sim			
	WHITE	SAND	GREY	MID-GREY
Fin 30 mm right or left	Code	Code	Code	Code
Right	061487	061490	061489	061847
Left	061491	061494	061493	061848

Safety systems



SPARE PARTS AND ACCESSORIES 🔀 ASTRALPOOL



		Code
-	12-V battery	906618
	24-V battery for Carlit retraction system, solar-powered Zen'It (and solar-powered Bahia before 2022)	907602
	24-V battery for solar-powered Bellasun retraction system (and solar- powered Bahia after 2022)	907839

Code

907504

Switch

Casings & Motors

Models	Electric casings	Motors	Description		Code
SVELTÉA	()))))		Motor Casing		070327
	du a	Motor: SIREM 80 Nm/24 V/AFDC Sheath: White 4 threads			069971-01
	WITHOUT contact for chlorinator	(multi-strand) Blue/Grey/Black/Brown	Key switch		907720
			Motor only	60 Nm	907430
			square drive shaft	120 Nm	0690691
СТЕ́О	CHINE CHINE	THE PARTY OF	(N-Carlit, Bahia)	200 Nm	906369
		and and a second second	Motor only	60 Nm	907999
ELLASUN*	China China		round drive shaft (Octéo, Sveltéa, Bellasun)	120 Nm	908000
IN'IT				200 Nm	908001
OLAR-		Motor: BECKER 24V AFDC	Casing WITHOUT conta chlorinator		069971-01
OWERED EN'IT*	WITHOUT WITH	60 Nm / 120 Nm / 200 Nm Sheath: White 4 threads	Casing WITH contact chlorinator	for salt	060955-01
nly motors	contact for contact for chlorinator chlorinator	Multi-strand Red/Black/Blue/Brown	Key switch		907720
			Motor 120 Nm		061346
			Motor casing 120 Nm	5	
			Motor 250 Nm Motor casing 250 Nm		DIV00012
OUSSILLON otor the shaft					070620
the shart			Motor 500 Nm		061338
	Universal casing	Motor: UNICUM 24 V AFDC 120 Nm/250 Nm / 500 Nm Sheath: Grey 5 threads (multi-strand)	Motor casing 500 Nm		070619
	for submerged retraction system	Grey/Red/Black/Brown/(Blue)	Key switch		069972-01
			Motor 120 I	۱m	907549
			Motor casing 12	20 Nm	070620
ROUSSILLON			Motor 250 Nm		907495P
			Motor casing 2 !	50 Nm	070620
y well otor		Motor: UNICUM 24 V/AFDC	Motor 500 Nm		907559
		- With safety activation	Motor 850 Nm		070013-0
	Universal casing for submerged retraction system	- IP68 (for occasional immersion) - Magnetic brake to keep it stopped	Motor casing between 500 and 850 Nm		070619
			Key switch		069972-0

ASSOCIATED PRODUCTS





Pre-dosed water-tightness gel, 420 ml for connection box (projector, submerged cover motor, etc.). Reconnection in under 10 minutes. Non-toxic. No expiry date. Polymerisation, even at low temperatures. Remove the tab, stir for 30 seconds, cut an angle from the pouch, and pour!

	Code	Box
Biz'Gel - Box of 40 units	BIZ710307	1
Biz'Gel - Unit	BIZ710307UN	40



ISOTHERMAL COVERS & ROLLERS



Selection Guide	67
• The range	68
• Bubble cover 400 μ	69
• Bubble cover 500 μ	70
Bubble cover - Rollers	71
Accessories	72
• Foam cover	73
• Foam cover - Rollers	74

ASTRALPOOL \land \asymp GUIDE TO CHOOSING BUBBLE COVERS

	BUBBLE COVER 400 µ	I	BUBBLE COVER 500 μ	
_	Bleu/bleu	RaeGuard™	EnergyGuard	Sol+Guard
3 finitions	Non bordered	Duo		Luxe
Brand		ASTRALPO		ASTRALPOOL
Protective cover	×	~		~
Increases water temperature [*]	Between + 3°C and + 4°C	Opaque & Non-Solar. Designed for heated pools. Retains heat & maintains water temperature.	+ 7°C	+ 7°C
Inhibits the growth of algae	-	<	~	-
Reduction in energy consumption*	-	57 %	60 %	70 %
Reduction in the use of chemical products*	-	50 %	60 %	40 %
Reduced filtration filtration time*.	-	-	50 %	-
Suitable for use as winter cover	×	×	✓	×
Eliminates water evaporation*.	-	98 %	98 %	98 %
Reduced contamination by debris	✓	✓	~	✓
Reduction in the carbon footprint generated by the pool*.	×	×	✓	~
Warranty	3 YEAR WARRANTY	YEAR WARRANTY	YEAR WARRANTY	YEAR WARRANTY

* The technical data shown in this summary table are supplied by the manufacturer of Fluidra Industry France materials. They are given for information only and under the condition that the isothermal blanket is used in accordance with the instructions provided.

Т

Т

T

I

1

1

THE WARRANTY COVERS:

Manufacturing and material defects

✓ Snags, holes and tears detected on receipt of the product (unpacking), if and only if these defects are linked to damage during transport. In this specific case, the customer must express clear reservations in order for us to take charge of the transport dispute.

THE WARRANTY DOES NOT COVER:

- **X** Colourfastness and dimensional stability.
- X Deterioration of the cover as a result of over-chlorination and abrasion.
- × Removal and reinstallation costs.

BUBBLE COVERS - THE RANGE 🔀 ASTRALPOOL

Description

- 2 thicknesses to choose from :
- + 400 μ or GeobubbleTM 500 μ
- 4 models available
- 3 types of finish :
- Unlined
- Duo: edged on 2 widths
- Luxe: edged around the perimeter
- Polyethylene film
- Double-sided extrusion
- Assembled by ultrasonic welding
- Anti-oxidant treatment to prevent the polyethylene
- degradation of the polyethylene by chlorine
- By its very nature, this material is subject to in size (+/- 2.5%)
- A rectangular cover with a length longer than 12 m will be made with a sleeve on each width.

Finitions






Reduced water evaporation :

+ saves water

- + limits the use of treatment products
- + Maintains water temperature throughout the day




and cannot be rewound. Supplied without protective tarpaulin.



Polyethylene tape reinforcement on both widths. Eyelets on one width for the winder straps, one eyelet at opposite corners. This model is not recommended for non-rectangular shapes as it will be rough-cut along the lengths. Supplied with a protective tarpaulin and three bungee cords to position on the cover when rolled up.


0

ATTENTION



Polyethylene reinforcement all round. Stainless steel eyelets on one width for the roller, one eyelet on opposite corners. Supplied with a protective tarpaulin and three bungee cords to position on the cover when rolled up.

No shock chlorination of the water before installing a bubble blanket.



BLEVE / BLEVE			
	Standard shape	Non standard shape	Free shape
	Code	Code	Code
Non bordered Cut	075219	075220	075221
Duo Edged 2 Width	075195	075200	075201
Luxe Edged 4 sides	075209	075210	075211



Stairs (400 µ bublles)

Stairss	Code
Stairs CARRÉ	079805
Stairs ROMAN	079811
Other Stairs	079812
Ladder Cut	079802

For LARGE SIZE LARGE DIMENSIONS



Minimum billable area 10 m2

In addition to isothermal blankets, we recommend the following items:

Round bubbles 400 µ



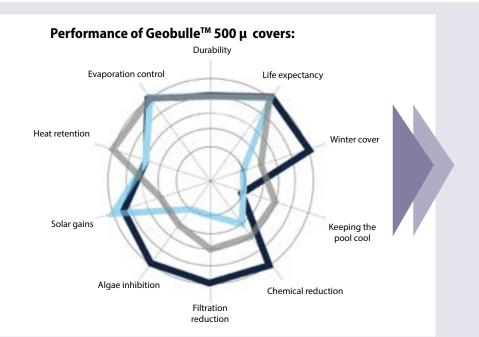
Complements for BUBBLES 400 μ & 500 μ

Geobubble[™] 500 µ

EnergyGuard

Sol+Guard

Options for bubble cover 400 $\boldsymbol{\mu}$	Code
One-width sleeve	075217
PE fold	075675
Reinforcement T	075405
Blue / black protective cover	079950



BUBBLE COVERS 500 μ \times astralpool \wedge

Geobubble™	' 500 µ		PRAC		Water Conservation	Energy Efficient WARRA	Sol+Guard
Energy	ſ,			Sol+Gua	ard T	6	2
	Standard shape	Non standard shape	Free shape		Standard shape	Non standard shape	Free shape
CONTRACTOR OF	Code	Code	Code		Code	Code	Code
Non bordered Cut	075564	075565	075566	Non bordered Cut	075558	075559	075560
Duo Edged 2 Width	075567	075568	075569	Duo Edged 2 Width	075561	075562	075563
Luxe Edged 4 sides	075570	075571	075572	Luxe Edged 4 sides	075536	075537	075538



High performance, specially designed to maximise heat retention through its bespoke reflective properties. Instantly identifiable by its silver top layer and white bubbles, RaeGuard[™]'s unique properties significantly reduce heat loss from the pool surface.



the sun's heat

2	Standard shape	Non standard shape	Free shape
~ Rosguard	Code	Code	Code
Non bordered Cut	075328	075325	075322
Duo Edged 2 Width	075326	075323	075320
Luxe Edged 4 sides	075327	075324	075321
Fam. Fl21F			

Stairss (bulles 500 µ)

Stairss	Code
Stairs CARRÉ	079833
Stairs ROMAN	079834
Other Stairs	079835
Ladder Cut	079802



When ordering staircases, specify at the end of the code : EG = ENERGYGUARD SG = SOL+GUARD RG = RAEGUARD

ASTRALPOOL \land × ROLLERS FOR BUBBLE COVERS



Plus rollers



Fixed tube rollers



Bubble rolls





Don't keep your customers waiting! Sell by the metre. + IMMEDIATE sales. + No more problems with dimensions. + Optimise sales (Example: for a bubble blanket measuring 9.5 x 4.5 m, sale of 9.5 ml in a 5 m width).

- Aluminium tube in 3 sections, 1.80 m long
- 2 curved stainless steel tubular legs ø 36 mm
- 1 complete fixing kit for tarpaulin
- External diameter of central tube 79.4 mm.

Eco Roller	Code
Tube L. 4,50 m	ECR01

- For pools up to 12 x 6 m (72 m2)
- Telescopic tube ø 100 mm
- Stainless steel "T" legs
- 1 with wheels and brake
- 1 fixed

• 9 or 11 straps with clips for securing the cover, depending on width.

Plus Roller	Code
For pools up to $10 \times 5 \text{ m} (50 \text{ m}^2)$	078006
For pools up to 12 x 6 m (72 m ²)	078007

Rollers consisting of the following components

- 1 fixed central tube
- 1 mobile support
- 1 set of straps

Fixed tube rollers	No. of straps	Code
4,50 m	9	078065
5,50 m	11	078066
6,50 m	13	078067

Bubble roll holder

- Support for: 1 roll of 4 m and 1 roll of 5 m.
- Easy to move: stand stands on castors.
- Dimensions : W. 5.45 x D. 1 x H. 1.6 m. Ø roll 60 cm.

Support	Code
Roller support	078047

Bubbles

- 51 ml roll
- 2 width sizes available: 4 m and 5 m
- + 2 thicknesses 400 μ Blue / Blue & 500 μ Sol + Guard and RaeGuardTM
- Width of 4 m (204 m²) or 5 m (255 m²)

Support	Rouleau de 51 ml	Code
400 μ	4 m (204 m ²)	075218
Bleue / Bleue	5 m (255 m ²)	075236
500 µ	4 m (204 m ²)	075248
Sol + Guard	5 m (255 m ²)	075249
500 µ	4 m (204 m ²)	075318
RaeGuard™	5 m (255 m ²)	075319

71

ECO ROLL telescopic rollers



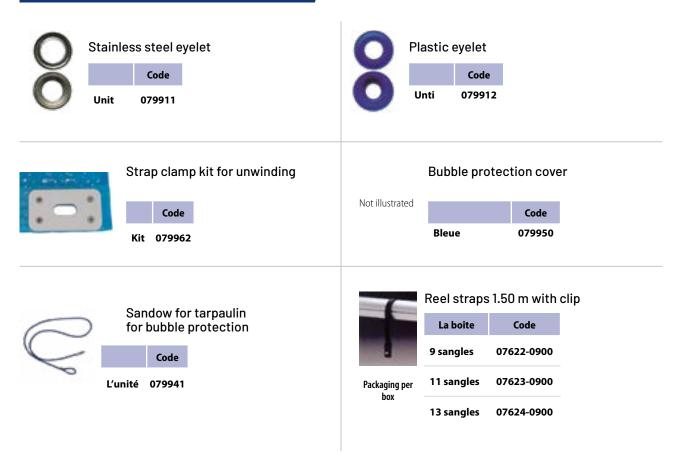
Telescopic rollers for bubble tarpaulins. AISI 304 stainless steel feet. Colourless anodised aluminium tube, 3 sections. Solid wheels. ABS steering wheel with braking system. Tarpaulin secured by bungee cords. Optional motorised roller with motor kit.

ECO-ROLL Roller	Maximum dimensions Width x length	Code Rollers	Code Engine kit
Ø ext. central tube 75,9 mm	4 x 9 m	078031	078031MOT
Ø ext. central tube 91,6 mm	5 x 11 m	078032	078032MOT
Ø ext. central tube 112 mm*	7 x 14 m	078033	078033MOT

*Note: 2 boxes for the ECO ROLL Ø 112 mm reel.



Accessories for bubble covers







- public swimming pools
- spas

- heated pools

- + Maintains water temperature + Prevents water evaporation
 - + Avoids intensive use of the dehumidifier
 - + Excellent chlorine stability

Finitions



PVC tape reinforcement sewn into both widths. Stainless steel eyelets approximately every 60 cm for the winder straps. One eyelet at each corner. Maximum width 6 m, beyond which the cover is made in several parts.

LUXE

PVC tape reinforcement sewn around the perimeter. Stainless steel eyelets approximately every 60 cm for the winder straps. One eyelet at each corner. Maximum width 6 m, beyond which the cover is made in several parts.

OPTION

Floating stiffener

ANTY

For large foam covers. Located on the width opposite the roller, it makes it easier to handle the cover without it sinking into the water. We can only make stiffeners on straight sections. Round covers cannot be made with a floating stiffener.

Foam cover

BLEU / BLEU	Standard shape	Non standard shape	Free shape
FINITIONS	Code	Code	Code
Duo	074995	075000	075002
Luxe	075009	075010	075012

ASSOCIATED PRODUCTS () -

To complement the foam blanket, we recommend the following items:

Désignation	Code
One-width sleeve	075217M
Floating stiffener	079901
Axle attachment strap	907125
Guide strap	907127
Protective tarpaulin PE 210 g / m² blue / black	079951

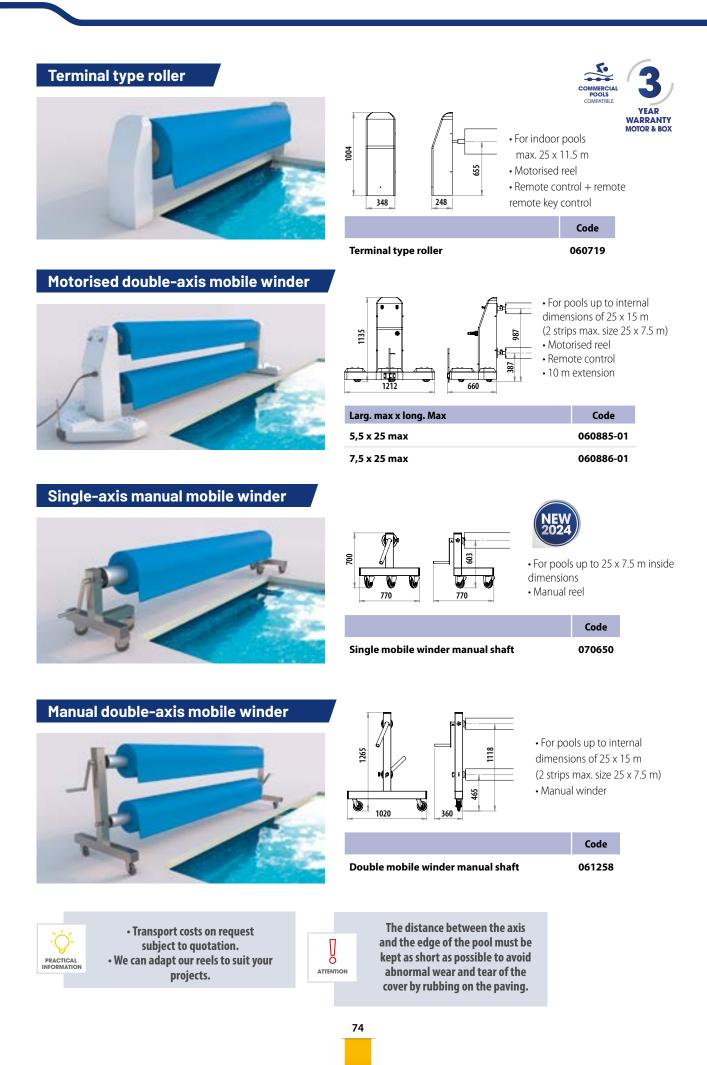
Stairs

Stairs	Code
Stairs CARRÉ	079820
Stairs ROMAN	079821
Other Stairs	079822
Ladder Cut	079801



When you order a foam cover, all the details below must be specified: colour - finish - angles - position of eyelets for roller.

ROLLERS FOR FOAM COVERS 🔀 ASTRALPOOL





WINTER COVERS

Selection guide	78
Intersup Luxe	79
Intersup Top	81
• Tenora	83
• Tible	85
Wood Securit	87
Wintering nets for automatic covers	88
• Accessories	20

Water care for wintering

ctx pro

For pool wintering, choose a treatment that's guaranteed copper sulphate-free, non-foaming & compatible with all types of treatment.

Practical packaging that's easy to store and dose.







Discover the whole range CTX[®] pro

Promote winter storage in your shop

ALL-WEATHER COVERINGS (1800 x 570 x 570 mm)



Indicative photos. The design of these displays is subject to change.

CHOICE GUIDE WINTER COVERS \times astralpool \wedge

	OPAQUE		FILTR	ATION	OFF-GROUND		
			tr		1 ste		
	INTERSUP LUXE	INTERSUP TOP	TENORA	TIBLE	WOOD SECURIT		
Brand	ASTRA		ASTRA				
Dimensions maximum inside pool Compliance with NF P90-308 standard	12 x	6 m	12 x	6 m	9 x 5 m		
Maximum dimensions inside pool Not in compliance with NF P90-308 standard	14 x	7 m*	Nous consulter	14 x 7 m*	-		
Material	PVC coated 580 c			ilendered woven ting g/m²	PVC coated on 2 sides 580 g/m ²		
Colors	1 1						
asteners	3 versions4 versionscomplyingcomplyingto standardto standardNF P 90-308- Version B- Version B- Version T- Version T- Version D- Version D- SPPE version1 version1 versionnot compliantto standardNF P 90-308NF P 90-308NF P 90-308NF P 90-308NF P 90-308NF P 90-308- Version G- Version G		4 versions complying to standard NF P 90-308 - Version B - Version T - Version D - SPPE version 1 version that does not comply to standard NF P 90-308 - Version G		60 cm bungee cords + wooden hook + screw		
Cover shape = Basin shape	•	•	•		~		
inish	All-round strap and triangular corner reinforcements.	Material flap welded to length and width.	Saddle reinforcement strip sewn around the edge. All-round webbing and triangular reinforcements at corners. Straps approximately every 75 cm. Crystal reinforcement on seams at coping and staircase.		Hem on lengths		
Standard overflow ^{**}	35 cm a	ll round	30 cm all round		10 cm all around the perimeter in relation to the external dimensions of the coping stones		
Varranty	3 VERA WARDANTY MANUSCRIBING MANUSCRIBING		VEA WARRA MANUBAR	INTY	YEAR WARRANTY MAUMACUMNO DIFFC		

* With additional tensioning straps.

** For pools with internal dimensions up to 12 x 6 cm. For larger dimensions, please contact us.



• Overflow of 0.35 m around the entire perimeter. (Example: 10 x 5 m pool, 10.7 x 5.7 m cover).

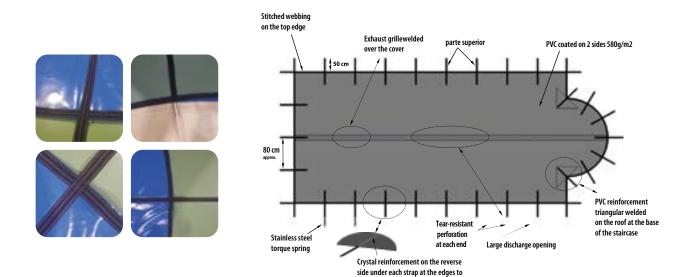
- High-frequency welding.
- Perimeter strap and triangular reinforcements at corners.

• For pools up to 12 x 6 m. Beyond that, the cover will no longer comply with the safety standard and will therefore be a comfort cover.

- Support straps are recommended for pools larger than
- 12 x 6 m (to be fitted before the cover is installed).
- Central rainwater drainage grille.
- 6 colours.
- 4 fixing options.








Fasteners

c	Complies with standard NF P 90-30	8	Not compliant with NF stan- dard
Version B	Version T	Version D	Version G
Camara ((mmm)
For wooden deck Spring + Wooden piton	Spring + stainless steel piton	Spring + Piton bushing	For lawns Spring + stainless steel pin
*The guarantee does not cover damage of	caused by faulty installation, poor maintena	ance or wear and tear due to abrasion o	f the coping stones.

protect the seam



Co	olors	1	1.	1.	1	1	
		Medium grey / Medium grey	Grey / Grey	Beige / Beige	Almond / Beige	Green / Beige	Blue / Beige
Stan	dard shape	Code	Code	Code	Code	Code	Code
S	Version B	075803PB	074662PB	074726PB	074711PB	074710PB	074709PB
Fasteners	Version T	075803	074662	074726	074711	074710	074709
aste	Version D	075803PD	074662PD	074726PD	074711PD	074710PD	074709PD
ű	Version G	075803PG	074662PG	074726PG	074711PG	074710PG	074709PG
Non	standard shape						
<u>د</u>	Version B	075804PB	074663PB	074727PB	074714PB	074713PB	074707PB
Fasteners	Version T	075804	074663	074727	074714	074713	074707
aste	Version D	075804PD	074663PD	074727PD	074714PD	074713PD	074707PD
ű	Version G	075804PG	074663PG	074727PG	074714PG	074713PG	074707PG
Free	shape						
Ś	Version B	075805PB	074664PB	074728PB	-	074715PB	074708PB
inei	Version T	075805	074664	074728	074712	074715	074708
Fasteners	Version D	075805PD	074664PD	074728PD	074712PD	074715PD	074708PD
ŭ	Version G	075805PG	074664PG	074728PG	-	074715PG	074708PG





For swimming pools L. > 14 m or L. > 7 m, consult us

Stairs & Ladders

	Code	Flat-Rate - €/HT 2024
SQUARE Stairs	079803	266,50
Escalier ROMAN	079804	306,50
ROMAN stairs	079807	306,50
Cutting scale and single block	079800	98,80
Cutting for block F15 & F25	079816	306,50
Fam. FI23F		







Overflow of 0.35 m across the perimeter.

- (Example: 10 x 5 m pool, 10.7 x 5.7 m tarpaulin).
- Flap welded material on lengths and widths.

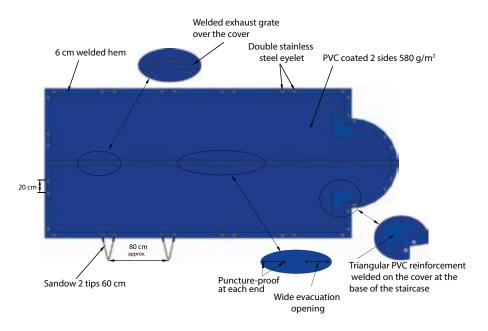
• For pool of 12 x 6 m max. Beyond, the cover will no longer comply with the safety standard and will therefore be a comfort cover.

Support straps are recommended for a pool exceeding

- 12 x 6 m (to be placed before installing the cover).
- Central storm drain grate.
- 6 colours.
- 5 mounting versions.







Fasteners



*The guarantee does not cover damage caused by faulty installation, poor maintenance or wear and tear due to abrasion of the coping stones.



Colors

	DIOIS	· .			1.		
		Medium grey / Medium grey	Grey / Grey	Beige / Beige	Almond / Beige	Green / Beige	Blue / Beige
Stan	dard shape	Code	Code	Code	Code	Code	Code
	Version B	075800PB	074691PB	074694PB	074698PB	074697PB	074695PB
Fasteners	Version T	075800	074691	074694	074698	074697	074695
ten	Version D	075800PD	074691PD	074694PD	074698PD	074697PD	074695PD
Fas	Version SPPE	075800PS	074691PS	074694PS	074698PS	074697PS	074695PS
	Version G	075800PG	074691PG	074694PG	074698PG	074697PG	074695PG
Non	standard shape						
	Version B	075801PB	074660PB	074701PB	074703PB	074702PB	074700PB
Fasteners	Version T	075801	074660	074701	074703	074702	074700
ten	Version D	075801PD	074660PD	074701PD	074703PD	074702PD	074700PD
Fas	Version SPPE	075801PS	074660PS	074701PS	074703PS	074702PS	074700PS
	Version G	075801PG	074660PG	074701PG	074703PG	074702PG	074700PG
Free	shape						
	Version B	075802PB	074661PB	074725PB	074704PB	074706PB	074705PB
Fasteners	Version T	075802	074661	074725	074704	074706	074705
ten	Version D	075802PD	074661PD	074725PD	074704PD	074706PD	074705PD
Fas	Version SPPE	075802PS	074661PS	074725PS	074704PS	074706PS	074705PS
	Version G	075802PG	074661PG	074725PG	074704PG	074706PG	074705PG





For swimming pools L. > 14 m or L. > 7 m, consult us

Stairs & Ladders

	Code
SQUARE Stairs	079803
Escalier ROMAN	079804
ROMAN stairs	079807
Cutting scale and single block	079800
Cutting for block F15 & F25	079816





Description

• Polypropylene woven mesh 150 g/m2.

• For pool of 12 x 6 m max. Beyond, the cover will no longer comply with the safety standard and will therefore be a comfort cover.

- Horseback reinforcement tape stitched to the periphery.
- 0.30 m overflow over the entire perimeter.

(Example: 10 x 5 m pool, 10.6 x 5.6 m tarpaulin)

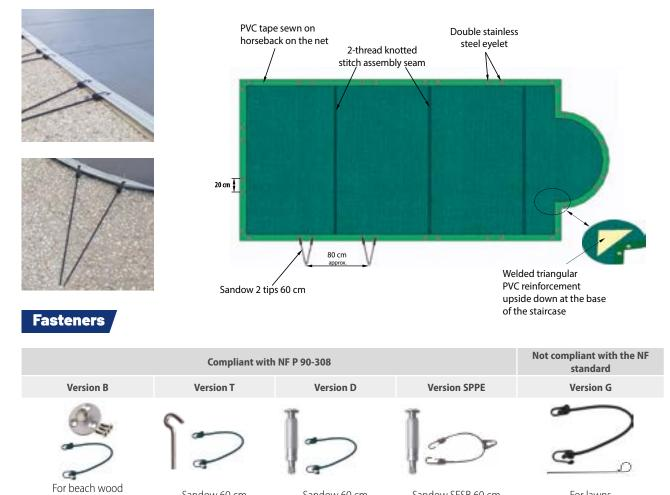
- Packed in a carton with instructions inside.
- 3 colours, 5 mounting versions.



Sandow 60 cm + wooden

piton





Sandow 60 cm Sandow 60 cm + Stainless steel piton + Socket

Sandow SFSB 60 cm + Socket

For lawns Sandow 60 cm + Piton gazon

*The warranty does not extend to damage caused by faulty installation, poor maintenance or wear due to abrasion of the curbs.



Colors

		Standrad shape			No	n standard sha	ipe	Free shape		
		Blue / Black Green / Black Grey / Black		Blue / Black	Green / Black	Grey / Black	Blue / Black	Green / Black	Grey / Black	
		Code	Code	Code	Code	Code	Code	Code	Code	Code
	Version B	074795PB	074395PB	075024PB	074800PB	074400PB	075025PB	074802PB	074401PB	075026PB
ers	Version T	074795	074395	075024	074800	074400	075025	074802	074401	075026
Fasteners	Version D	074795PD	074395PD	075024PD	074800PD	074400PD	075025PD	074802PD	074401PD	075026PD
Fas	Version SPPE	074795PS	074395PS	075024PS	074800PS	074400PS	075025PS	074802PS	074401PS	075026PS
	Version G	074795PG	074395PG	075024PG	074800PG	074400PG	075025PG	074802PG	074401PG	075026PG



For swimming pools L. > 14 m or L. > 7 m, consult us

ATTENTION MI

minimum billable 10 m²



Fixing by Sandow SPPE 60 cm + Piton socket

Stairs & Ladders

	Code
SQUARE Stairs	079813
Escalier ROMAN	079814
ROMAN stairs	079815
Cutting scale and single block	079840
Cutting for block F15 & F25	079825

* For the TENORA model, in the case of a large net, there is added value: Code 089561 + additional straps (quantity according to dimensions). CONTACT US.



Description

- Polypropylene woven mesh 150 g/m2.
- For 12 x 6 m pool. Beyond that, the cover will no longer meet the safety standard and will therefore be a comfort cover.
- Perimeter strap and triangular corner braces.
- Straps approximately every 0.75 m.
- 0.30 m overflow over the entire perimeter.
- (Example: 10 x 5 m pool, 10.6 x 5.6 m tarpaulin)
- Crystal reinforcement on seams at curbs and stairs.
- Black straps with grey border + torque springs + piton.
- Packed in a carton with instructions inside.
- 3 colours, 4 mounting versions.



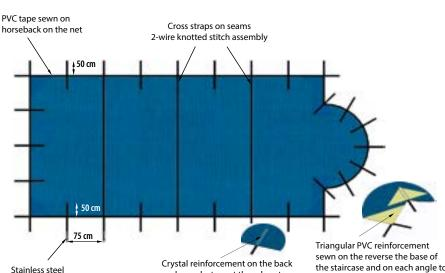


Crystal reinforcement on the seams



Stainless steel spring





spring dynamometer


under each strap at the edges to protect the seam

the staircase and on each angle to protect the edges from wear



*The warranty does not extend to damage caused by faulty installation, poor maintenance or wear due to abrasion of the curbs.





Colors

		Standard shape			No	Non standard shape			Free shape		
		Blue / Black Green / Black Grey / Bla		Grey / Black	Blue / Black	Green / Black	Grey / Black	Blue / Black	Green / Black	Grey / Black	
		Code	Code	Code	Code	Code	Code	Code	Code	Code	
	Version B	074810PB	074409PB	075021PB	074820PB	074410PB	075022PB	074822PB	074411PB	075023PB	
Fasteners	Version T	074810	074409	075021	074820	074410	075022	074822	074411	075023	
Faste	Version D	074810PD	074409PD	075021PD	074820PD	074410PD	075022PD	074822PD	074411PD	075023PD	
	Version G	074810PG	074409PG	075021PG	074820PG	074410PG	075022PG	074822PG	074411PG	075023PG	



For swimming pools L. > 14 m or L. > 7 m, consult us



Fixing by spring + stainless steel piton

Stairs & Ladders

	Code
SQUARE Stairs	079813T
Escalier ROMAN	079814T
ROMAN stairs	079815T
Cutting scale and single block	079840
Cutting for block F15 & F25	079825



• Wintering cover for above ground pool wood.

• Overflow of 0.10 m over the entire perimeter with respect to the outer margin dimensions. If you indicate the internal dimensions of the basin, we must imperatively the size of the curbs.

• For 9 x 5 m pool. Beyond that, the cover will no longer meet the safety standard and will therefore be a comfort cover.

Voltage system:

60 cm sandows + wood hooks + screws

• High frequency welding.

- Central storm drain grate.
- 6 colours.
- Incompatible with the following above ground pools:
- not more than 50 cm from the ground,
- in sheet metal or metal reinforcement.

Compliant with NF P 90-308

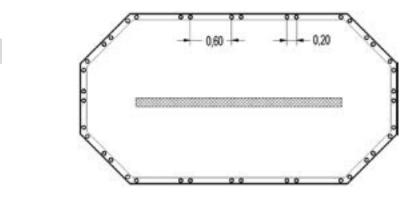


Fasteners

Sandow 60 cm + wooden hooks + screws

Colors





1	1.	1.	1		
Medium Grey / Medium Grey	Grey / Grey	Beige / Beige	Almond / Beige	Green / Beige	Blue / Beige
Code	Code	Code	Code	Code	Code
		Fixations c	rochet bois		
075800WS	074691WS	074694WS	074698WS	074697WS	074695WS

Stairs & Ladders

	Code	Flat-Rate - €/HT 2024	Π	minimum
Stair	079807	306,50	Ö	billable
Cutting scale and single block	079800	21,60	ATTENTION	10 m ²

*The warranty does not extend to damage caused by faulty installation, poor maintenance or wear due to abrasion of the curbs.





Net for underwater reels

• 35 cm overhang around the perimeter.

• Rectangular roof only, no cut-outs.

Net for above-ground reels

• Overhang of 35 cm over the 2 lengths and the width opposite the roller.

- Overhang of 10 cm on the width on the winder side.
- Cut-out at each foot.
- We need dimensions A, B and C to make the cut-outs.

Net for reels with cover

• Overhang of 35 cm over the 2 lengths and the width opposite the roller.

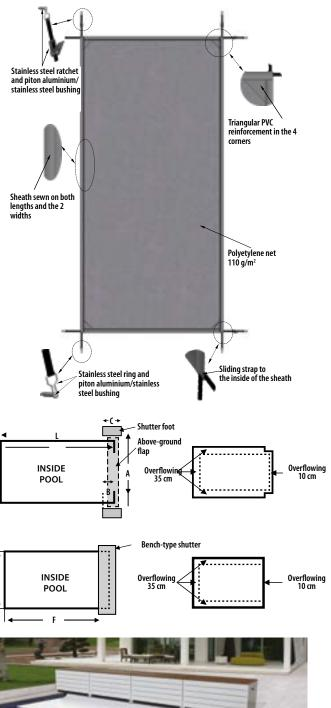
• It is necessary to specify the dimension of the length between the bench and the opposite width: F.

	Réf.
Net without cut-out for underwater models and above-ground models with cladding (ZEN'IT).	074790
Net with cut-out for above-ground models without cladding.	074790B

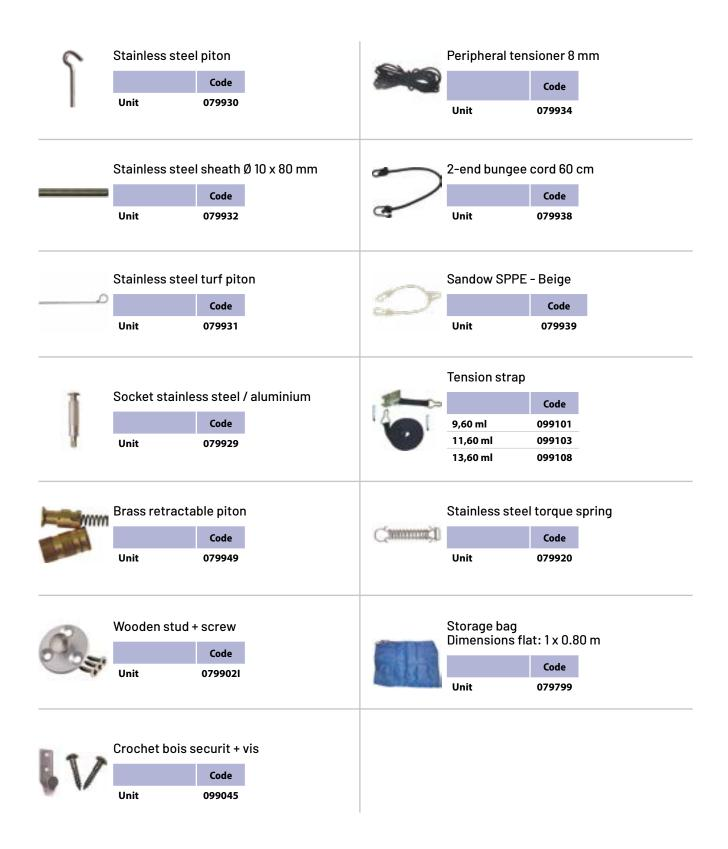
Description

The automatic cover net prevents the introduction of leaves, pine needles and others into the pool.

- Polyethylene net 110 g/m2 with grey lining.
- Sliding straps in sleeves and tensioned with stainless steel ratchet.
- Alu/ Inox socket sockets.
- Only rectangular fillets: no cut-out for stairs.



ASTRALPOOL $\Lambda imes$ ACCESSORIES



89



BAR POOL COVERS

ASTRALPOOL 🖍

Selection guide	91
Motorised retraction system	92
Tramontane +	93
Tramontane	95
• Evo	97
Wood Securit Plus	99
Accessories	101

ASTRALPOOL \Lambda 🔀 BAR POOL COVERS SELECTION GUIDE

			510	
	TRAMONTANE +	TRAMONTANE	EVO	WOOD SECURIT PLUS
	- AND	-	2 de	
	TT			I. Kala
Brand				
Dimensions maximum inside pool NF P90-308 compliant	12 x 6 m	12 x 6 m	11 x 5 m	9 x 5 m
Maximum dimensions inside pool NF P90-308 Non- compliant	14 x 6 m	14 x 6 m	14 x 5 m	-
Incompatibilities		tacles or decorations around the th grass, earth, gravel, interlockir Multi-level deck. Pool with overflow.		Height from ground < 50 cm. Steel pool or with metal frame. Hexagonal or decagonal pool shape.
Material	PVC 580 g/m ²	PVC 580 g/m ²	PVC 580 g/m ²	PVC 580 g/m ²
Colours	7 colours	n h h	te de le	-
Pool cover anchors	Retractable anchors in Alu / Stainless or Steel or for Wooden Deck	Retractable anchors in Alu / Stainless or Steel or for Wooden Deck	Retractable anchors in Alu / Stainless or Steel or for Wooden Deck	Hook anchors for Wood
Pool cover shape	Rectangular	Rectangular	Rectangular	Can be cut to shape
Steps	~	~	~	×
Cut-out ladder / simple block	~	✓	✓	✓
Cut-out ladder / simple block with foldable flap	~	✓	~	×
FINISH	Welded hems on both long edges	Welded hems on both long edges	Raw hems	Hems on long edges
Standard overlap	30 cm over the entire perimeter	30 cm over the entire perimeter	25 cm over the entire perimeter	Outside pool edge
Tensioning system	2 lengthwise anti-lifting tensioning straps through the hems. Laterally adjustable tensioning straps + 'S' HOOKS + stainless steel ratchets + alu / ss retractable anchors	2 lengthwise anti-lifting tensioning straps through the hems. Laterally adjustable tensioning straps + stainless steel ratchets + alu/ss retractable anchors.	2 lengthwise anti-lifting tensioning straps through the PVC pads. Laterally adjustable tensioning straps + stainless steel ratchets + alu/ss retractable anchors	Anti-lifting tensioning strap underneath each intermediate tube + 25 cm bungee cords + hooks for wood + screws. Laterally adjustable tensioning straps + stainless steel ratchets + hook for wood
PVC anti-abrasion pads for pool edge protection on each bar	~	<	<	<
Anti-abrasion strip	✓	-	-	-
Anti-lifting kit	Optional	Optional	Optional	-
Retraction system	Crank handle(s) Droopi (optional)	Crank handle(s) Droopi (optional)	Crank handle(s) Droopi (optional)	Handwheel(s)
Warranty	3 VEAR WARRATY MANUACTURING	3 WARPARTY MANUACTURING DIRECT	3 VEAR WARBANTY	3 VEAR WARRANTY

MOTORISED RETRACTION SYSTEM 🔀 ASTRALPOOL

DROOPI





Remote control



Square axle-end 15 x 15

The DROOPI motorised retraction system

(wire-guided trolley with hinged axle) is a patented system for rolling up Tramontane or Evo bar covers, as well as all bar covers for pools up to 10 x 5 m.

- Dimensions 670 x 110 x 120 mm.
- Weight 5.3 Kg.
- Built-in rechargeable 12 V battery.
- Charging via mains adapter.
- 12 V electric motor.
- Retraction speed :
- 3 min for a 10 x 5 m pool.
- Supplied with a square axle-end 15 x 15.



PRACTICAL

Operates on the right-side of the pool, the retraction side. For left-side operation, an optional adaptor is available.

ASSOCIATED PRODUCTS ()) -

DROOPI

DROOPI

Left-side adapter for DROOPI motorised system

when purchased with a bar pool cover

FI26F 099086

Code

099089

099085



STEP 1:

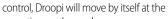
After recharging Droopi, place it in front of the square tube outlet.

STEP 2:

Then push the square end in as far as it will go.







STEP 3:

same time as the pool cover.

STEP 4:

After just a few minutes, the cover is fully rolled up.

By holding down the button on the remote







- 0.30 m overlap around the entire perimeter. (E.g.: pool 10 x 5 m, cover 10.6 x 5.6 m).
- Welded hem finish on long edges.
- For pool up to **12 x 6 m.** Beyond these dimensions, the cover will no longer comply with the safety standard and will therefore be deemed a comfort cover.

• Tensioning system:

- 2 lengthwise **anti-lifting** tensioning straps through the hems.
- Laterally adjustable tensioning straps to perfectly adjust the position of fasteners. Straps with stainless steel ratchets are enhanced with **an 'S' hook to easily secure & release the cover without having to remove the tensioning strap.** They are easy to use and save valuable time when it comes to securing the pool. Fastened to the ground with alu / stainless steel retractable anchors.
- Also available with anchors for wooden deck.
- Drainage holes every 20 cm.
- PVC anti-abrasion pads for pool edge protection on each bar + **anti-abrasion strip** on both long edges of the cover at pool edge.
- Weight: approx. 1.20 kg/m².
- 1 or 2 crank handle(s) included depending on dimensions:
- 1 crank handle with reducer for pool equivalent to $9 \times 4 \text{ m}$
- 2 crank handles for coverage area > 45 m²





For non-rectangular pools, the cover will be made in a rectangular shape (see p. 825)





As a purchase add-on, why not suggest the DROOPI motorised retraction system to your customers?

lours	

Colours		/		1 - J	- /	-/		/
	W = inside width of pool	Havana / Havana	Mid-Grey / Mid-Grey	Grey / Grey	Beige / Beige	Almond / Beige	Green / Beige	Blue / Beige
Fastening	₩ ≤ 3 m	099220L3	099219L3	099218L3	099217L3	099216L3	099215L3	099214L3
with alu / ss	3 m < ₩ ≤ 4 m	099220	099219	099218	099217	099216	099215	099214
retractable	4 m < ₩ ≤ 5 m	099220L5	099219L5	099218L5	099217L5	099216L5	099215L5	099214L5
anchors	5 m < ₩ ≤ 6 m	099220L6	099219L6	099218L6	099217L6	099216L6	099215L6	099214L6
Fastening	₩ ≤ 3 m	099220L3PB	099219L3PB	099218L3PB	099217L3PB	099216L3PB	099215L3PB	099214L3PB
with anchor for wooden deck	3 m < ₩ ≤ 4 m	099220PB	099219PB	099218PB	099217PB	099216PB	099215PB	099214PB
	4 m < ₩ ≤ 5 m	099220L5PB	099219L5PB	099218L5PB	099217L5PB	099216L5PB	099215L5PB	099214L5PB
	5 m < ₩ ≤ 6 m	099220L6PB	099219L6PB	099218L6PB	099217L6PB	099216L6PB	099215L6PB	099214L6PB



+ An anti-abrasion strip to protect the cover from chafing against the pool edge and thus avoid tearing: extends the

lifespan of the bar pool cover. + An 'S' hook on the 3 tensioning straps to secure the pool quickly & easily.

PLUS PRODUIT



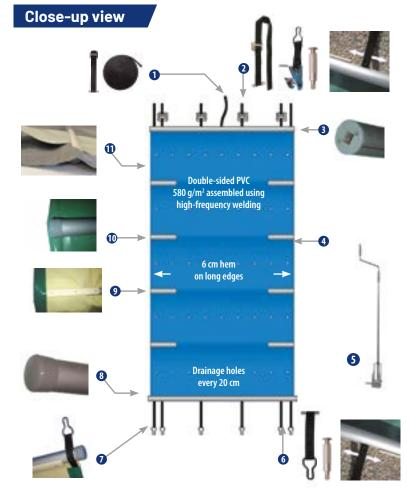
Α	dd-ons		
0			4
	ol edge replacement sections steps positioned lengthwise	Code	
0	Alu tube replacement section + PVC tips	099012	
An	ti-lifting kit	Code	
0	Strap with semi-circle ring on each intermediate bar		
3	25 cm bungee cords		
4	Alu / stainless steel retractable anchors to limit the lifting of the cover due to wind. Two (2) anti-lifting straps are required on each bar.	099058	

Flat rates	Code
Steps	099010
Cut-out ladder & simple block	099011
Cut-out ladder & block with foldable flap	099013

Retraction strap

0





2	Laterally adjustable tensioning strap + stainless steel ratchet + alu / ss anchor + easy fastening 'S' hook (quantity depends on the width of the pool)
3	Riveted male retraction end caps at both female tube ends
4	Anodised aluminium bars
6	Crank handle included with the cover. 1 crank handle with reducer for pool up to 9 x 4 m. 2 crank handles for pool > 9 x 4 m
6	Securing straps with stainless steel ring. L = 20 cm laterally adjustable + alu / ss retracta ble anchors
0	Anti-lifting strap through a 6 cm hem (without easy fastening 'S' hook)
8	Grey end cap

Image: PVC anti-abrasion pad on each bar
at pool edge

Orey end cap

Anti-abrasion strip
 (20 cm PVC strip along both long sides
 to protect the cover at pool edges.)



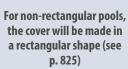
Description

- 0.30 m overlap around the entire perimeter. (E.g.: pool 10 x 5 m, cover 10.6 x 5.6 m).
- Welded hem finish on long edges.
- For pool up to **12 x 6 m.** Beyond these dimensions, the cover will no longer comply with the safety standard and will therefore be deemed a comfort cover.
- Tensioning system:
- 2 lengthwise anti-lifting tensioning straps through the hems.
- Laterally adjustable tensioning straps + stainless steel ratchets + alu / ss retractable anchors.
- Also available with anchors for wooden deck.
- Drainage holes every 20 cm.
- Pool edge protection: PVC anti-abrasion pads for pool edge protection on each bar.
- Weight: approx. 1.20 kg/m².
- 1 or 2 crank handle(s) included depending on dimensions:
- 1 crank handle with reducer for pool equivalent to 9 x 4 m
- 2 crank handles for coverage area > 45 m²

10









As a purchase add-on, why not suggest the **DROOPI** motorised retraction system to your customers?

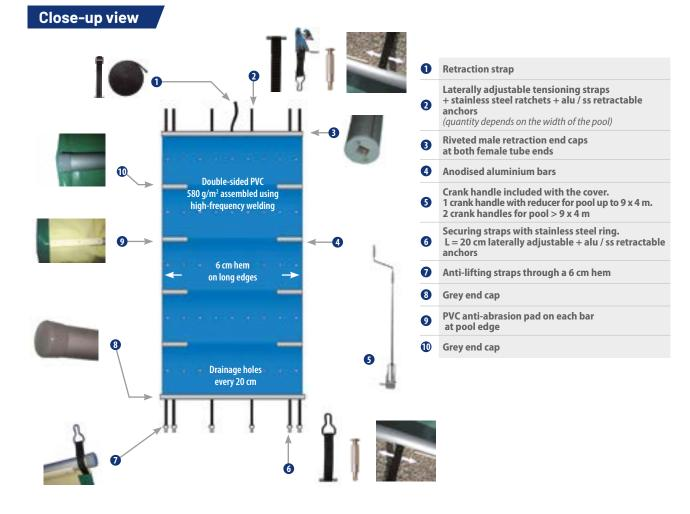
Colours	5	1		1.7	1	7	7	7
	W = inside width of pool	Havana / Havana	Mid-Grey / Mid-Grey	Grey / Grey	Beige / Beige	Almond / Beige	Green / Beige	Blue / Beige
Fastening	₩ ≤ 3 m	099026L3	099025L3	099024L3	099023L3	099022L3	099021L3	099020L3
with alu / ss	3 m < ₩ ≤ 4 m	099026	099025	099024	099023	099022	099021	099020
retractable	4 m < ₩ ≤ 5 m	099026L5	099025L5	099024L5	099023L5	099022L5	099021L5	099020L5
anchors	5 m < ₩ ≤ 6 m	099026L6	099025L6	099024L6	099023L6	099022L6	099021L6	099020L6
Fastening	₩ ≤ 3 m	099026L3PB	099025L3PB	099024L3PB	099023L3PB	099022L3PB	099021L3PB	099020L3PB
with anchor for wooden	3 m < ₩ ≤ 4 m	099026PB	099025PB	099024PB	099023PB	099022PB	099021PB	099020PB
	4 m < ₩ ≤ 5 m	099026L5PB	099025L5PB	099024L5PB	099023L5PB	099022L5PB	099021L5PB	099020L5PB
deck	5 m < ₩ ≤ 6 m	099026L6PB	099025L6PB	099024L6PB	099023L6PB	099022L6PB	099021L6PB	099020L6PB





Α	dd-ons		
0			
	ol edge replacement sections steps positioned lengthwise	Code	
0	Alu tube replacement section + PVC tips	099012	
An	ti-lifting kit	Code	
0	Strap with semi-circle ring on each intermediate bar		
8	25 cm bungee cords		
4	Alu / stainless steel retractable anchors to limit the lifting of the cover due to wind.	099058	

Flat rates	Code
Steps	099010
Cut-out ladder & simple block	099011
Cut-out ladder & block with foldable flap	099013







Description

- 0.25 m overlap around the entire perimeter. (E.g.: pool 10 x 5 m, cover 10.5 x 5.5 m).
- Raw hem finish.
- For pool up to **11 x 5 m.** Beyond these dimensions, the cover will no longer comply with the safety standard and will therefore be deemed a comfort cover.
- Tensioning system:
 - 2 lengthwise **anti-lifting tensioning straps** through PVC pads.
 - Laterally adjustable tensioning straps + stainless steel ratchets + alu / ss retractable anchors.
- Also available with anchors for wooden deck.
- Drainage holes every 20 cm.
- Pool edge protection: PVC anti-abrasion pads for pool edge protection on each bar.
- Weight: approx. 1.08 kg/m².
- 1 or 2 crank handle(s) included depending on dimensions:
- 1 crank handle with reducer for pool equivalent to 9 x 4 m
 2 crank handles for coverage area > 45 m²









 As a purchase add-on, why not suggest the DROOPI motorised retraction system to your customers?

Colours

		/		1 - Ja	1	-/		
	W = inside width of pool	Havana / Havana	Mid-Grey / Mid-Grey	Grey / Grey	Beige / Beige	Almond / Beige	Green / Beige	Blue / Beige
Fastening with	₩ ≤ 3 m	099076L3	099075L3	099074L3	099073L3	099072L3	099071L3	099070L3
alu / ss retractable -	3 m < ₩ ≤ 4 m	099076	099075	099074	099073	099072	099071	099070
anchors	4 m < ₩ ≤ 5 m	099076L5	099075L5	099074L5	099073L5	099072L5	099071L5	099070L5
Fastening	₩ ≤ 3 m	099076L3PB	099075L3PB	099074L3PB	099073L3PB	099072L3PB	099071L3PB	099070L3PB
with - anchor	3 m < ₩ ≤ 4 m	099076PB	099075PB	099074PB	099073PB	099072PB	099071PB	099070PB
for wooden deck	4 m < ₩ ≤ 5 m	099076L5PB	099075L5PB	099074L5PB	099073L5PB	099072L5PB	099071L5PB	099070L5PB

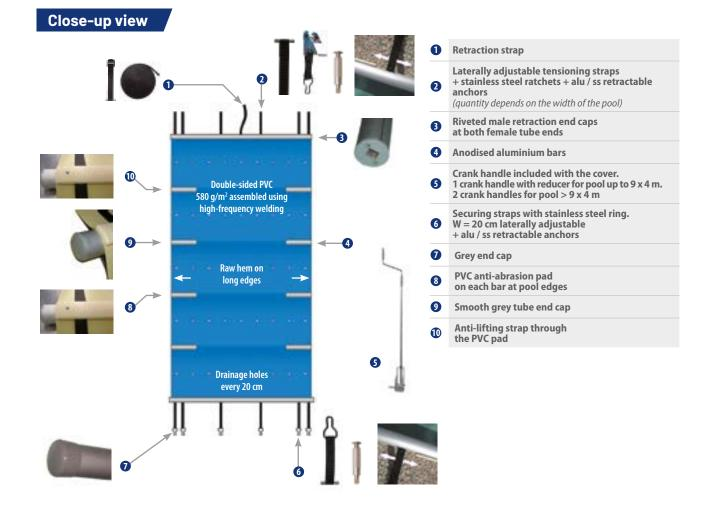
Fam. FI25F





0			4
	ol edge replacement sections steps positioned lengthwise	Code	
0	Alu tube replacement section + PVC tips	099012	
An	ti-lifting kit	Code	
0	Strap with semi-circle ring on each intermediate bar		
8	25 cm bungee cords	_	
4	Alu / stainless steel retractable anchors to limit the lifting of the cover due to wind. Two (2) anti-lifting straps are required on each bar.	099058	
	ratos	Code	

Flat rates	Code
Steps	099010
Cut-out ladder & simple block	099011
Cut-out ladder & block with foldable flap	099013



ASTRALPOOL 🛆 🔀 WOOD SECURIT PLUS



Description

For pool up to 9 x 5 m.

Beyond these dimensions, the cover will no longer comply with the safety standard and will therefore be deemed a comfort cover.

• Hem finish on long edges.

• Tensioning system:

- > Anti-lifting tensioning straps
- underneath each intermediate tube
- + 25 cm bungee cords + hooks for wood + screws
- > Laterally adjustable tensioning straps
- + stainless steel ratchets + hooks for wood.
- Drainage holes every 20 cm.
- Pool edge protection: PVC anti-abrasion pads for pool edg protection on each bar.
- Weight: 1.20 kg/m².
- Includes:
 - > 1 handwheel for pools up to 9 x 4 m
 - > **2 handwheels** for pools bigger than 9 x 4 m & up to 9 x 5 m max.
- The Wood Securit Plus cover is only suitable for certain shapes of above-ground pool: octagonal or rectangular with cut angles. Further details on page 825.

Incompatible with the following above-ground pools:

- pools lower than 50 cm above the ground,
- pools made of steel or with metal frame,
- hexagonal or decagonal shaped pools.



Overlap: the cover is manufactured to the outside dimensions of the pool edges. If you specify the inside dimensions of the pool, we need to know the dimensions of the pool edges.

Colours		1		-7	1	1	7
	W = inside width of pool	Havana / Havana	Mid-Grey / Mid-Grey	Grey / Grey	Beige / Beige	Almond / Beige	Green / Beige
Fastening with hook anchors for wood	₩ ≤ 3.60 m	099036L3	099035L3	099034L3	099033L3	099032L3	099031L3
	3.60 m < ₩ ≤ 4.60 m	099036	099035	099034	099033	099032	099031
	4.60 m < ₩≤ 5.60 m	099036L5	099035L5	099034L5	099033L5	099032L5	099031L5

0

ATTENTION



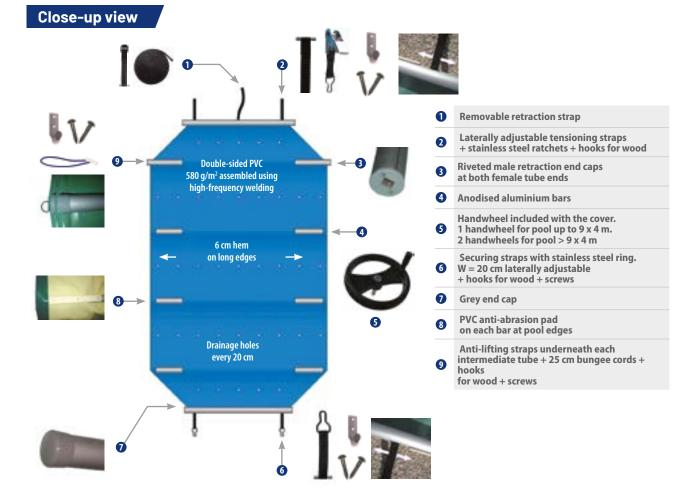


WOOD SECURIT PLUS × ASTRALPOOL

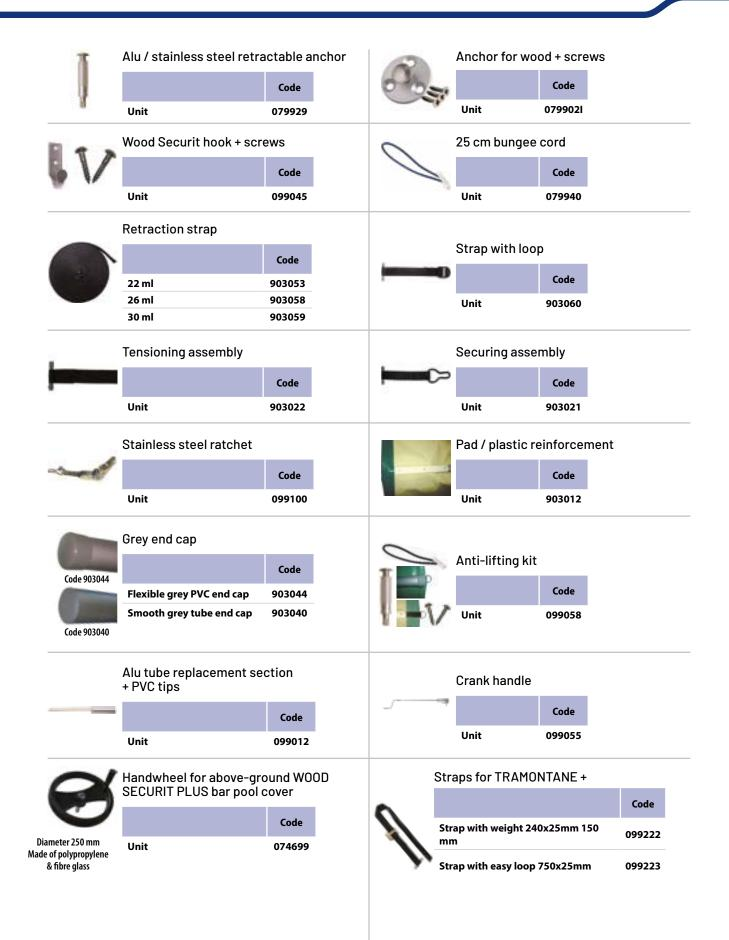


Add-ons	
0	
Replacement section	Code
 Alu tube replacement section + PVC tips 	099012
Flat rate	Code
Cut-out ladder & simple block	099011





ASTRALPOOL $\Lambda \times ACCESSORIES$







A Fluidra Brand | Astralpool.com